THURSDAY, SEPTEMBER 8, 1904.

SOCIAL TYPES AND SOCIAL SELECTION.
 Aspects of Social Evolution. First Series. Temperaments. By J. Lionel Tayler, M.R.C.S. Pp. xxviii+297; illustrated. (London: Smith, Elder and Co.) Price 7s. 6d.

 A^{RE} they not methodologically equivalent, the three systems of classification—(a) of plants into herbs, shrubs and trees; (b) of animals into birds, beasts and fishes; and (c) of humans into the sanguine, the lymphatic, the bilious and the melancholy? Why, then, is it that science, having long ago given us a Systema Naturae and a nomenclature botanicus and zoologicus, still leaves us almost without the rudiments of a Systema Hominis and a nomenclature sociologicus? It may be asked in reply, What of the anthropologists and their half century of taxonomic labours in the name of science? But the anthropological classifications belong, in appearance at least, to natural and not human history. They do not rise through psychology into sociology. It is true the biologist rejects them, and must continue to do so, as long as the anthropologist cannot formulate his fundamental concept-that of race-in biological terms. Of late the anthropologist has shown signs of attaching himself to the psychologist; and this suggests another form of the initial question, Why have anthropologists not endeavoured to formulate even a provisional classification of psychological types? Why have they, with unconscious naïvete, been content to accept implicitly the popular classification that traditionally survives from early Greek thought? To this question the positivist will be ready with his answer, but perhaps it were wiser to leave it as a shameful reminder to the laggard sociologist.

During the past few years there have appeared, notably in France and in America, a considerable number of systematic studies of psychological types. Dr. Tayler's book is the first systematic endeavour towards taxonomic psychology in this country. Written without reference to foreign sources, it testifies the more convincingly to the presence of a general movement of thought. Though tardily manifesting itself here in systematic form, yet the movement is conspicuously marked by British initiative. By postulating (in "Hereditary Genius," 1869) the variability of psychological type and the correlation of this variability with national history, Francis Galton made a pioneer advance of the first importance in linking psychology with sociology and both with biology. A way was thus opened for several new lines of research, of which some have been considerably developed. Of these two only call for reference here-(a) taxonomic studies of character and temperament, alluded to above as being prosecuted mainly by French psychologists like Paulhan, Ribèry and Fouillée, and by American sociologists like Giddings, Patten and Adams; and (b) evolutionist studies seeking to de-NO. 1819, VOL. 70]

cipher selective processes in history and in contemporary civilisation whereby certain types are eliminated and others encouraged. Of these latter investigators, notable examples are Lapouge, Seeck, Ammon, Hansen, &c.

Dr. Tayler's book belongs to both these lines of research, and contributes original material-both observational and speculative-to each. To the more taxonomic side. Dr. Tayler contributes (a) studies of several selected types affirmed to be of a highly representative social character; (b) the suggestion that the functioning of certain glands (especially the sexual ones) is a main factor in determining temperaments, and hence the idea that from this source are derivable principles of division for a natural classification of temperaments. To the more evolutionist side Dr. Tayler contributes the conceptions of domestic selection and occupational selection as dominant factors in that complex of historical processes which collectively are increasingly described as social selection in contradistinction to natural selection.

The salient feature of the book is the contrast set up between two opposed series of types. The one series is composed of variants on the type generalised by popular observation in the "John Bull" concept. The other series, in contrast to the first, is characterised by (a) a more delicate and complex physiological organisation attuned to an increasing complexity of environment; (b) a more complete and subtle sexual differentiation, both physical and psychical; (c) a relatively greater subordination of carnal to culture interests; and (d) readier response to the social ideals created by art, sanctioned by religion, formulated by science. For these two contrasted series of sociological types observable in contemporary western civilisation, Dr. Tayler uses the titular designation of " primitive " and " evolved." While remaining true as a general characterisation, yet these words will need to be supplemented by more specific designations should a sound working hypothesis result from Dr Tayler's observations. Mr. Galton's coinage, eugenics, having been widely accepted, suggests further utilisation. In respect of the robuster, coarser, more carnal and materialist type, the word palæogenic would at once resume its observational basis and leave scope for further terminological development in the study of type variants and their social environment. In the same way the correlative word neogenic would designate the contrasted order, whether of environment or of organism, characterised by the finer, subtler, more cultural and idealist type.

Grant the conception of the two contrasted series of palæogenic and neogenic types as a fundamental principle of division in the classification of human types of character, and the centre of interest shifts to other than taxonomic issues. What, we ask, is or can be known of the historical development of these types in individual and racial evolution; what of the interaction between themselves as individuals and as groups; what of their environmental interrelationships; what of their future phases of evolution; what modification may be consciously devised; what ideals consciously promoted? And, moreover, each of these

U

questions has to be asked alike on many planes biological, psychological, economic, ethical, &c. Thus does every initiative in science open up a whole system of new lines of investigation. The student who gives himself to Dr. Tayler's guidance will be carried no little distance along several of these new lines of research; and, moreover, it will be surprising if, after that initiation, the student does not himself acquire the momentum of original investigation, for evolutionist conceptions are applied by Dr. Tayler with a fertility and a novelty as courageous as their results are inspiring.

His evolutionist doctrines cannot be adequately summarised in the space here available. But two of his main contentions may be noted. Looking at western civilisation from the environmental point of view, he sees two large formative processes at work. There is a process which operates in the direction of selecting the palæogenic types and eliminating the neogenic; and there is a process which sociologically runs counter to this, and operates in the contrary direction, tending to select the neogenic types and The social environment eliminate the palæogenic. which, in its characteristic domestic and occupational phases, pertains to the plutocratic and the aristocratic scheme of life is, in point of selective efficacy, stated to be the sociological equivalent of the disease and poverty, the crime and vice of the urban slums. In contrast to the social selection exercised alike by impoverished and luxurious environments, Dr. Tayler finds the counter process in the cultural activities associated with most professional and some artisan occupations.

Such being the speculative foundations, it will be readily seen that Dr. Tayler's practical policy of social progress lies in environmental modification consciously planned by the scientific sociologist. The immediate practical question thus resolves itself into asking who and where is the scientific sociologist and what are his credentials? The human control of environmental modification has hitherto-at any rate since the Reformation-lain with the statesman and politician, and such theoretical guidance as the practical reformer has received from theologian and historian, and in later times from economist and journalist, has not been without a certain element of scientific foundation. But the guidance of a new spiritual order is appearing. Indications of this are visible on all sides. To say nothing of Mr. Wells and other competent popularists, examples may readily be drawn from more recondite sources. By the president of the Scottish College of Physicians, medical men were recently exhorted, with missionary fervour, to organise a crusade for the development of a hygienic conscience. From the rostrum of the Sociological Society Mr. Galton has preached a eugenic conscience. A recent presidential address of the Anthropological Institute came very near to preaching an ethnic conscience; and have not the psychologists for half a generation or more been preaching a pedagogic conscience?

It is indeed manifest that we are here in contemplation of that most thrilling spectacle of human drama

NO. 1819, VOL. 70

—the birth-throes of a new spiritual power. And in the new spiritual orders there will be, as always in the past there have been, individuals of the militant type brethren not content with crook and cassock, book and hell, but demanding the sword of temporal power

bell, but demanding the sword of temporal power. In this respect the observation may be made that great as is the theoretical and scientific interest of Dr. Tayler's book, yet its practical symptomatic interest is perhaps still greater; for it is diffused with the militant spirit, and thus it becomes a matter of political concern to ascertain how many fighting brothers of Dr. Tayler's calibre are to be found in the order of the Neo-æsculapians.

ELECTRICITY, OLD AND NEW.

Propagation de l'Electricité. By Marcel Brillouin. Pp. vi+398. (Paris : A. Hermann.) Price 15 francs.

 $I^{\,\rm N}$ this book we have a reproduction of a course of lectures delivered by Prof. Brillouin at the Collège de France during the session 1902-03. They were presumably addressed to an audience possessing already a fair knowledge of electrical theory. The author, therefore, does not aim at giving a complete and connected account of the subject, but, with a freedom which less fortunate teachers will envy, selects those parts which seem to him most interesting from a historical or theoretical point of view. The subject matter of the course now published falls under two heads; first, an exposition of fundamental principles, characterised by great fulness in the historical setting and originality in the order adopted, and second, a detailed discussion of certain special problems. The style is admirably clear, and the whole book is written with a freshness which makes it very interesting reading.

The title is taken to cover steady as well as varying currents. Accordingly, the first four chapters are devoted to an account of the work of the pioneers, beginning with Cavendish—that wonderful human electrometer who estimated P.D. by the kick in his elbows—and coming down to Kirchhoff and Clausius. The author traces very clearly the gradual progress towards definiteness in the ideas of the magnitudes which figure in Ohm's law. Of Ohm's work a specially full account is given; stress is laid upon the fact that Ohm, in formulating his theories, was influenced constantly by the desire to coordinate experimental results, and was not, as is sometimes represented, guided merely by an *a priori* analogy between thermal and electrical phenomena.

Following this historical introduction we have the development of the theory of conduction in three dimensions. Among the special cases dealt with are the resistance of a circular cylinder treated by Bessel's functions, and the "end-correction" for a wire by Lord Rayleigh's method of approximations.

The discussion of varying currents is next taken up, beginning with the case in which the influence of capacity only needs to be considered. An excellent account is given of Lord Kelvin's theory of the cable. The author, here and elsewhere, keeps in close touch with the actual experimental conditions, and makes frequent reference to the historic controversies of the early days of long-distance signalling. This chapter is followed by an account of the author's investigation of the electrostatic field associated with a given current system. An interesting special case is worked out in detail, viz., the two-dimensional field produced by a current sheet flowing round an infinitely long cylinder, an impressed E.M.F. being localised in a generator.

In the treatment of induced currents which follows, Prof. Brillouin departs widely from the order of ideas now usually adopted. He confines the discussion to fixed circuits in a uniform non-magnetic medium, and takes as starting point Felici's experiments on the induction of currents in a secondary circuit, by making or breaking a given current in a primary. Proceeding in the old action-at-a-distance manner, he gets first a formula for the inductive action of an element of the primary circuit on an element of the secondary, and from this obtains the coefficient of mutual induction and the vector potential. Some cases of induction coefficients are worked out, and then follows an exhaustive and critical analysis of Kirchhoff's great memoir of 1857, in which the finite rate of propagation of electric effects along a wire was established.

Perhaps the most novel feature of the book, at least to an English reader, is the way in which the question of open circuits is approached. The author begins by adding to his vector potential a term which goes out on integrating round a closed path. This term is affected by an arbitrary constant which appears also in the complete electric force derived from the new vector potential. The value of this constant is then chosen so as to make the divergence of the electric force still equal to 4π times the charge. This preserves what the author calls the "unity of the electric force," i.e., it makes the ponderomotive force on unit charge identical with the current-producing force which enters into Ohm's law. When we have reached this point we find that the new term in the vector potential has given us Maxwell's displacement current. It is then shown that its identification as a true current makes all currents closed, and is justified by its electromagnetic effects. The magnetic force is then introduced " pour la commodité de langage," as the vector the time-rate of which is the curl of electric force; and such things as magnet-poles need not exist at all.

To readers brought up on Maxwell and Heaviside this electrostatic method of arriving at things will come as a sharp disturbance to the "normal piling" of their electrical ideas. A similar disturbance would be produced in the theory itself by the introduction of a little iron into its system. We shall probably understand the reason for the adoption of this procedure if we remember that Prof. Brillouin wrote when "l'affaire Crémieu" was at its height, and before Pender crossed the Atlantic to see what the matter was. An exposition which linked Maxwell's NO. 1819, VOL. 70] views to the earlier theories was specially natural at that time, in view of the doubts suggested touching relations which had come to be regarded as the "solid ground of Nature." If a revision of belief had been shown to be necessary, some such harking-back to earlier positions as is displayed in the present book would have become essential.

The concluding section of the lectures is occupied with a discussion of the problems of the Hertz oscillator and of the oscillations proper to spherical and spheroidal conductors. A full account is given of the recent work of Prof. Pearson and Miss Lee on the field of the Hertzian doublet as modified by the damping of the oscillations. In the discussion of the spheroid the author supplements the work of Abraham and Maclaurín, specially in the direction of numerical evaluation of the functions involved.

W. B. M.

MILK IN RELATION TO DISEASE.

Bacteriology of Milk. By Harold Swithinbank, of the Bacteriological Research Laboratory, Denham, and George Newman, M.D., D.P.H., Medical Officer of Health of the Metropolitan Borough of Finsbury, and formerly Demonstrator of Bacteriology in King's College, London. With special chapters also by Dr. Newman on the Spread of Disease by Milk and the Control of the Milk Supply. Pp. xx+605; illustrated. (London: John Murray, 1903.) Price 25s. net.

THE public is beginning to recognise the import-1 ance of milk and its products from the dietetic and hygienic point of view, and public authorities are becoming alive to the necessity for safeguarding the milk supply from adulteration, from the addition of preservatives, and from contamination with filth and the germs of disease. The appearance of this work, a large volume of 600 pages, is therefore opportune. It is a treatise on milk in its relation to disease rather than, as its title implies, an account of the general bacteriology of milk, for while such subjects as the souring of milk and the various fermentations it undergoes are dealt with in 55 pages, tuberculosis in relation to milk, epidemics of disease due to infected milk, the legal enactments regulating milk supply, &c., occupy some 350 pages.

As a general criticism, in the reviewer's opinion some of the matter introduced might without detriment have been omitted, thereby giving more space to certain subjects that at present receive somewhat scant treatment. Thus an attempt has been made to deal generally with bacteriological technique, the preparation of culture media, and examination of water and air, instead of limiting the matter in these directions to that special to the subject. The pages on the agglutination reaction, on preventive inoculation in enteric fever, and on the bacteriological diagnosis of diphtheria seem to be quite unnecessary. The chapter on the description of species of milk bacteria, occupying some 60 pages, also gives for the majority

The tubercle and acid-fast bacilli met with in milk and the biology of the tubercle bacillus are fully and adequately treated, and a number of coloured and other illustrations of cultures and colonies are given which will be of the greatest service to those who are unable to consult original papers. As regards the relation of bovine and human tuberculosis, a judicial and judicious summary is given, and the authors express the provisional opinion "that tuberculosis in all animals is generally one and the same disease, but that it differs in various ways in different animals and according to the strain and virulence of the infecting bacillus. That human tuberculosis can be transmitted in certain circumstances to animals we do not doubt. There is also prima facie evidence to show that the reverse proposition is true, namely, that under certain conditions bovine tuberculosis is transmissible to man. We therefore look upon the two diseases as different species or varieties of one and the same generic disease and intercommunicable. Whilst we hold this view in respect to the communicability of tubercle, we do not for one moment suppose that its transmission through milk is very frequent or very widespread. The great field of infection in tuberculosis is from animal to animal, and from man to man, and cross-infection is probably less common than is generally supposed."

This opinion practically coincides with that expressed in the recent report of the Royal Commission on Tuberculosis. Dealing with outbreaks of epidemic disease due to an infected milk supply, scarlatina, enteric fever, diphtheria, epidemic diarrhœa, cholera, &c., receive attention, and the details of many of the principal outbreaks are summarised. As regards the celebrated Hendon outbreak of scarlatina, the whole of the facts is stated, and not a portion only, as is generally the case, and the authors conclude, "we are of opinion that the exact origin of the London epidemic at that time has not yet been, and now probably never will be, demonstrated." It is to be hoped that future writers on the subject will note this.

The last portion of the book deals with the control of the milk supply (a) by the State, and (b) by private enterprise, with useful appendices on legal enactments and model regulations for dairies, &c. The summary on milk legislation in the various countries of the world is especially to be commended. Tuberculin is touched upon, and the old and the new tuberculins are described, but no mention is made that it is the *old* tuberculin which is employed for cattle testing. The sections dealing with pasteurised and sterilised milk are very brief, and might well be expanded in a future edition, while condensed milks seem to be unnoticed. The book is well produced and illustrated, but the index might with advantage be fuller.

R. T. HEWLETT.

NO. 1819, VOL. 70]

OUR BOOKSHELF.

Handbook to the Natural History of Cambridgeshire. Edited by J. E. Marr and A. E. Shipley. Pp. viii + 260: (Cambridge: University Press, 1904.) Price 4s. net.

THE little volume before us affords an excellent example of the thorough-going and careful manner in which every detail connected with the late meeting of the British Association at Cambridge was thought out and worked out by the responsible executive. As a matter of fact, the volume in question is likely to be much more than a mere ephemeral production, and will probably take its place as one of the standard text-books in the scientific teaching of the university; for it will scarcely be disputed that a thorough knowledge of the natural history of the district in which the student resides is one of the very best aids towards attaining a comprehensive grasp of biology and geology in general. The term natural history, it should be mentioned, is employed in this work in its very widest and most extensive sense, embracing not only zoology; while the scope of the undertaking is still further increased by an excellent chapter on prehistoric archaeology.

For the planning and supervision of a work of this nature no better editors could possibly have been found than Messrs. Marr and Shipley, the one gentleman being an eminent authority on geology in general, and that of the district in particular, while the other is no less distinguished as a biologist. Dr. Marr, in collaboration with Mr. Fearnsides, has contributed the introductory chapter on physiography, but Mr. Shipley has contented himself with purely editorial functions. For the other chapters of the work the editors have been fortunate in securing the (gratuitous) services of a number of specialists, at least two of whom happened to be engaged on the natural history of Cambridge-shire for the "Victoria County History," and were permitted by the council of that undertaking to make use of their labours for the benefit of the volume before us. Hitherto no complete lists of the fauna of Cambridgeshire appear to have been published, and Mr. H. H. Evans's account of the birds of the county may be cited as an excellent example of the manner in which such local faunas should be described. It was somewhat unfortunate that in the account of the vertebrate palæontology of the county the introduction of a personal element was unavoidable; but the proposal contained therein, to name a species after the well known palæontologist whose work is criticised, may be taken as an indication of the absence of any trace of ill-feeling on the part of the writer.

Both editors and authors are to be congratulated on the production of such an excellent and compre hensive local "natural history" in such a smal compass, the permanent value of the work being largely increased by the beautifully coloured geological map of the county. R. L.

Theorie der Elektrizität und des Magnetismus. By Dr. I. Classen. Band i. Electrostatik und Electrokinetik. Pp. x+184. (Leipzig: G. J. Göschen, 1903.)

THE conventional text-book of electricity starts with the supposition that the forces exhibited by electrified bodies can be attributed to a something called electricity which resides on material bodies. Quantitative laws are developed, and we are led up to the Faraday-Maxwell conception of the medium as the real seat of electrical action.

Prof. Classen, like many others, finds this method unsatisfactory. The first view presented is too narrow; its arbitrary character cannot always be realised, the development is often hap-hazard, and the mental revolution required before Faraday's idea can be assimilated generally proves troublesome to the student.

The author's view, then, so far as we can gather, is that the subject should be developed from Faraday's standpoint. With this we are in complete sympathy. But the problem of writing a text-book from a new order of thought is no easy matter, and the first portion of the volume is distinctly disappointing. There are frequent relapses to the old method, the treatment is somewhat laboured, and the result, so far from being inspiring, is confusing and inconclusive.

In the latter part of the volume the author treats of electrical currents, and the fundamental laws are developed without the introduction of the magnetic properties. This is distinctly good, and, although not quite new, will commend itself favourably to those who take an interest in the philosophical and logical presentation of the subject.

We cannot help thinking that the author is somewhat misguided in pushing a hydrodynamical analogue to the extent he does. It is difficult to reconcile the suppositions that velocity corresponds to electrical force, and pressure to electrical potential. Chapter x. is devoted to " an extension of this hydrodynamical picture." We are of opinion that when an analogy becomes so troublesome that a chapter is required to expound its additional artificial properties, it has ceased to be of any assistance, and the sooner it is dropped the better.

Die Keimpflanzen der Gesneriaceen. By Dr. Karl Fritsch. Pp. iv+188. (Jena: G. Fischer, 1904.) Price 4.50 marks.

THE Gesneriaceæ are generally familiar to horticulturists and others, since the order includes several favourite greenhouse plants, to mention only Ramondia, Saintpaulia, Achimenes, Streptocarpus, and Sinningia, of which one species passes as Gloxinia. The morphological peculiarities of these and other less known genera are not so familiar, in fact, it has been the object of Dr. Fritsch to find their correct interpretation by the aid of cultivation and examination of such seedlings as he was able to obtain. Some of the principal morphological features are the tuberbearing plants of which Sinningia is a type; vegetative scale-covered runners which propagate the plant, characteristic of Achimenes and Kohleria (Isoloma); and the unequal development of cotyledons which is well known to cultivators of Streptocarpus Wendlandi, The unequal development of the cotyledons is regarded by the writer as a special case of anisophylly, for which he proposes the term anisocotyly; in this connection there is a discussion of the views put forward by Wiesner and Goebel on anisophylly, and it is shown that some modification is required in order to explain anisocotyly. A further irregularity in the case of Klugia Zeylanica and some species of Streptocarpus is the displacement of the cotyledons from the opposite to an alternate position; this is attributed to the intercalary development of an internode between the cotyledons, to which the name of mesocotyl is given.

The scale-bearing runners have been variously described; they resemble bulbs in so far as the leaves are swollen into food reservoirs, but they differ therefrom because the stem is elongated and also contains reserve food material, and the swollen leaves may be closely packed, when the runner resembles a pine cone, or the leaves may be loosely arranged; on this account Dr. Fritsch prefers to call them *bulbshoots* (Zwiebelsprosse), and he would include under this designation the similar bodies which are found on species of Epilobium, Oxalis, Saxifraga, and Dicentra. Dr. Fritsch confirms Lubbock's statement that the

NO. 1819, VOL. 70]

tubers of Corytholoma (Gesnera of gardeners) and Sinningia speciosa (Gloxinia) are produced by the thickening of the hypocotyl, and adds that in the case of Corytholoma cardinalis the epicotyl also takes part in its formation. It is not possible to mention, much less to pass in review, the various morphological details, but enough has been said to show that the Gesneriaceæ, as an order, will repay careful study, and it should be added that this account of the seedlings is characterised by clearness and breadth of treatment, and the German is simple enough to suit the veriest tyro.

Das Leben im Weltall. By Dr. L. Zehnder. Pp. 125. (Leipzig : J. C. B. Mohr, 1904.) Price 2.50 marks.

Max and animals and plants all live, each in its degree. Lower than these is matter itself. Does it live? Do crystals live in their mother-liquid? In general, is the universe itself a living thing? These are the questions which a professor of physics of Munich attempts to answer in this small volume. We learn that the variations of matter, and those variations of plants and animals which are taken as special evidence of their vitality, are linked together in an unbroken chain. On the other hand, an exception is made in respect to the ultimate structure of the atom itself. In fact, a well defined boundary is found to separate substances of which are necessary for the formation of organic bodies.

We can by no means pretend to have followed all the arguments put forward, even when they have purely physical reference. Thus, the author concludes that the æther has an atomic structure merely on the ground that, having decided that it is a substance, there is neither sense in nor justification for attributing to it any properties except those which other substances possess. This dogmatic style of reasoning is characteristic of the whole argument; and it certainly does not conduce to confidence when matters are discussed with which we are not so familiar.

First Stage Steam. By J. W. Hayward, M.Sc. Pp. 230. (London: W. B. Clive, University Tutorial Press, Ltd., 1904.) Price 28.

MR. HAYWARD is very happy in the treatment of his subject in his "First Stage Steam," written to meet the requirements of the examination of the Board of Education at South Kensington. After a short introductory chapter on mensuration and squared paper work, drawings of a simple horizontal steam engine are given, and the functions of the various parts are described in detail. This description occupies considerable space, and at appropriate intervals is made the occasion for the introduction of experiments and calculations bearing on the subject. The Lancashire boiler with its mountings is then well described, and this leads naturally to the consideration of combustion and the heat properties of steam. The reader is intro-duced to these by simple and striking experiments which he can make himself, and not until after this has been done is the student informed of the results of classical experiments on which heat calculations of the steam engine are based. The writer then, by the help of good illustrations, touches on the salient points connected with the design and working of modern locomotives, marine engines, internal com-bustion engines, and steam turbines. The reader is left with the impression that there is very much in the subject worthy of attentive study. A special feature of the book is the encouragement given to quantitative experimental work with simple apparatus which the student can make and use himself. The book is not free from slight defects, but is sure to give satisfaction wherever used.

LETTERS TO THE EDITOR.

[The Editor does not hold himself responsible for opinions expressed by his correspondents. Neither can he undertake to return, or to correspond with the writers of, rejected manuscripts intended for this or any other part of NATURE. No notice is taken of anonymous communications.]

On the Secondary Radiation due to the γ Rays of Radium.

IN a recent communication to the Annalen der Physik (4 and 5, 1904), Paschen described experiments show-ing that a thick lead block containing radium emits negatively electrified particles which can be deviated in a magnetic field. He concluded that he had deflected the γ rays, thus differing from previous experimenters.

I have found that particles having a negative charge are projected, and are readily deflected magnetically. However, these are not γ rays, but differ from them inasmuch as they are completely absorbed by about a millimetre of lead.

In order to prove this, an electroscope with a thin aluminium face was mounted on a lead platform (1.2 cm. thick) above a block of lead 10 cm. high, at the centre of which was placed 30 mg. of radium. On applying a which was placed 30 mg. of radium. On applying a magnetic field to bend the rays towards the electroscope, the electroscope readings were doubled, but this increase was reduced to half value by a screen of lead (o I mm. thick) placed in front of the aluminium face. Since negatively charged particles are thus projected from the lead surface, it is clear that, as Paschen observed, a block of lead, placed in a vacuum and well insulated, would acquire a positive charge, and would continue to do so as long as the radium emitted γ rays, even if these penetrated two or three inches of lead.

The effect which Paschen observed was due not to the primary γ rays, but to the diffuse secondary radiation caused by the γ rays in the lead. This may be shown to be mainly a surface effect, for the secondary radiation from a greater depth than one or two millimetres is absorbed by the lead itself. The curvature of the rays, necessarily implied by Paschen's second experiment, is so large that other experimenters could not have failed to detect it by direct

methods had the effect been due to γ primary rays. This deflection of γ secondary radiation by a magnetic field is similar to Becquerel's result, obtained photographically, when he deflected the β secondary rays. Curie and Sagnac have also shown that Röntgen rays striking a metal cause it to emit negative electricity and to acquire a positive charge; Dorn has proved that such rays can be deflected by a magnet.

Any experiment designed to prove that the primary γ rays can be affected by a magnetic field must involve evidence that the effect produced is not due to the easily deviated γ secondary radiation. A. S. EVE.

McGill University, Montreal, August 22.

A Source of the Ionisation of the Atmosphere.

It is perhaps not very generally known that human breath has a considerable power of discharging an electrified conductor. This fact can be strikingly shown by an experiment easily carried out. If the discharging knobs of a Wimshurst electrical machine are drawn apart so far that a spark just refuses to pass, then on breathing across the

gap the spark is instantly precipitated. The discharging power of the breath is more conclusively demonstrated, however, by breathing through a metal tube into which an insulated metal rod projects axially, the insulation of the rod being out of reach of the breath. If the rod is connected to the cap of a graduated gold-leaf electroscope, comparative observations show that the rate of discharge of the electrified rod and gold leaves is 60 per cent. to 70 per cent. greater when air from the lungs is passing through the tube than when ordinary air fills it. Again, the rate of leak of a charged electroscope in a small, badly ventilated class-room, was found to be 50 per cent. more rapid when the room was full of students than when it was empty. Incidentally, this explains in part why experiments on electrostatics are often troublesome to carry out in a room crowded with a large audience.

NO. 1819, VOL. 70

The point of interest, however, in these experiments is the fact that the slow low-temperature combustion going on in the lungs ionises the air in the same way as the rapid high-temperature combustion of flames. And if this slow ionisation of the air can take place in the lungs of living animals, it may also go on less markedly in the chemical interaction between the air and living plants, and in some cases between the air and inorganic matter, at ordinary temperatures, so that there is here a continual source of atmospheric ionisation apart from any possible radio-active processes. J. R. ASHWORTH.

Rochdale, August 27.

Celtic Place-names.

THE review of Mr. Johnston's "Place-names of Scot-land" in your number of July 28 explains a problem that has been for a long time a puzzle to me in reference to the existence in County Leitrim alone, of the thirty-two counties in Ireland, of the word " allt " in common parlance.

To North Leitrim there came over from Stirlingshire about the year 1608, as followers and soldiers of Sir Frederick Hamilton, grandson of the second Earl of Arran, a strong Scotch colony. From them we took in a great measure our English or Scotch-English. Here is a trace of it. A half-dozen others of our distinctive Leitrimisms I have already traced back to Scotland; others to elsewhere.

have already traced back to Scotland; others to elsewhere. In odd words and odd uses of them, and in odd pro-nunciations, are found "helpful and interesting sidelights for the historian" (to use the reviewer's expression) all through Ireland. Indeed, the "Irish plantations," and the parts of England and of Scotland the planters came from, might be plotted out by a careful observation of such peculiarities. They are disappearing. Before it is too late, or it becomes too difficult, it would be well worth while for someone who knows the rural districts of both countries intimately to attempt the task. It should well countries intimately to attempt the task. It should well repay the historian or the philologist. I have been trying something like it, but I have had slight opportunity for making the acquaintance of any English dialects except the Yorkshire and the Lancashire, and I cannot accordingly push it very far.

I have to thank the reviewer; but permit me to say that the Leitrim use of "allt" (or "alt") corresponds rather with that given by Mr. Johnston than with that claimed by him. With us an " alt" is not " a streamlet passing through a ravine," but a narrow, deep glen or hollow through which, as a rule, of course, a stream or streamlet flows; but that a stream should do this is not essential for the chasm to be so termed. Joyce, too, would support this. The word *alt*, he states ("Irish Names of Places," p. 353, 1869 edition), is found in townland names in Ireland, and in its topographical application it is generally understood to mean a cliff or the side of a glen.

I should be much interested in knowing if Mr. Johnston would subscribe to our precise application of the word. is evidently a primitive word of Aryan origin. The meaning of all allied words in any language I am familiar with favours our interpretation, and it is hard to see how it could come by the meaning of "streamlet," however flowing. JOSEPH MEEHAN.

Creevelea, Drumkeeran, Co. Leitrim, August 5.

I HAVE read with much interest your correspondent's letter, and can well understand his difficulty with regard to the Scottish usage of the word allt. Here it is applied, as I have stated, to a stream passing through a ravine or hollow ;

never, so far as I am aware, to a glen or dry chasm. The Irish alt, which is slightly different in spelling, is also apparently different in application. Your correspondent

also apparently different in application. Your correspondent may be interested in the various Celtic usages of the word as given by Dr. Macbain in his "Etymological Dictionary of the Gaelic Language": "Allt, a stream; Ir. alt, height, (topographically) glen-side or cliff; O. Ir. alt, shore, cliff; O. W. allt, cliff; Cor. als; Br. aot, shore, all allied to Lat. altus. The Gaelic form and meaning are possibly of Pictish origin." Looking down or up the precipitous sides of many a

Looking down or up the precipitous sides of many a

mountain stream, it is not hard to see how this epithet came to be associated with, and applied to, the stream itself, which is not regarded apart from its peculiar surroundings. The steep sides are, in fact, the characteristic feature of the ordinary Highland allt. THE REVIEWER.

The Striped Hawk-Moth.

WITH reference to the paragraph in NATURE of August 18 (p. 389) on the striped hawk moth, on May 23 this year 1 found a specimen alive in a thick bed of lily-of-the-valley; it had just emerged, and had never flown. Warmwell is two miles from the sea as the crow flies; possibly the parent was a migrant, but the moth I found had passed through its metamorphosis in this country. The insect lived twelve hours after capture, and is now in the collection of Mr. O. Picard-Cambridge, of Bloxworth.

Warmwell, Dorchester. ROSE HAIG THOMAS.

Mountains and Mankind.

I SHALL be obliged if you will allow me to correct the following errata in my address to Section E of the British Association. For "Watson" and "Tokio" read Weston Association. For and Kobi (p. 429, column 2). DougLas W. FRESHFIELD.

[The errors occur in the copy of the address reprinted in NATURE.-EDITOR.]

BRITISH CHEMICAL EXHIBIT AT THE ST. LOUIS EXHIBITION.

'HE Royal Commission appointed to arrange the I British exhibits for the St. Louis Exhibition have evidently, from the catalogue before us, carried out their difficult task with great care and in a most successful manner. We would that all catalogues were written in the extremely interesting and vivid style of the one to which we have referred. The products treated of in the catalogue are drawn up in alphabetical order, and at the end of the description of each substance, or group of substances, the names of the exhibitors are placed; the exhibitors are also arranged in alphabetical order at the end of the book.

The catalogue is written in the form of a history of the various manufacturing processes described therein. First and foremost we come to a most interesting and detailed account of the alkali industry, from the time of its inception to the present day. The reader is carried historically through the building up of the Le Blanc process-and the tragic fate of Le Blanc, its founder-the ammonia soda process, Chance's sulphur recovery process, and so on. Many details, which are not the common property of text-books, as to the difficulties and failures and final success are included, which makes the narrative of exceptional interest. Before Solvay's time, several patents had been taken out which embodied the principles of his ammonia soda process, but he, unaware that others had worked upon the subject, experimented and patented the process, and we are shown in his own words what a blow he received on discovering that he was not the first in the field :-

"What was our astonishment in discovering . I was no longer the inventor of the reaction and its industrial use had already tempted other investigators. It was a hard blow to me.'

Here the narrator intervenes with the pertinent words: "Happily Solvay was young," and finally success attended his efforts. In so far as the ammonia soda process affects the British exhibits, we

¹ Catalogue of British Exhibits; International Exhibition St. Louis, 1904. Department C, Liberal Aris; Chemical and Pharmaceutical Arts. Issued by the Roya Commission.)

NO. 1819, VOL. 70

have to thank the indefatigable energy of Dr. Mond.

As a natural sequence the manufacture of sulphuric acid is treated of in the same section as that devoted to the alkali industry, and after being informed that sulphuric acid was first made by Ward at Richmond in 1740, we are taken through the gradual development of the chamber process, and then introduced to the contact process, which may be said to have been originally founded on an experiment of Humphrey Davy in 1817.

The section on alum is very interesting, and one notices how greatly manufacturers in this country are indebted to the acumen of Peter Spence, of Manchester.

One of the most interesting and suggestive sections is that dealing with the coal-tar products. In his report on the 1862 Exhibition, Hofmann spoke with sanguine eloquence of the bright prospects before the coal-tar colour industry in this country. The brilliant anticipations which Hofmann made for England have, alas! not been substantiated, for where we have sown The writer of this section others have reaped. endeavours to trace some of the causes which underlie the loss of the colour industry to England-such as the inadequate patent laws, want of research, which really means want of sufficient capacity for looking ahead.

To the electrochemical industry are devoted nine pages of the catalogue, which, commencing with an historical survey of the foundation of electrochemistry, passes on to deal with hypochlorites, chlorates, caustic alkali, and sodium. Then follows a description of the copper refining processes, and on p. 87 we are told that other metals, such as gold and silver, have been purified by electrolytic processes. As these have not been done in the United Kingdom, this is evidently in the nature of a hint to British electrochemists. A passing reference is made to the manufacture of calcium carbide, which, we regret to say, is at present not manufactured in this country.

We have only picked out a few of the subjects treated of in the catalogue; there are, of course, many others, such, for example, as explosives, the candle industry, soap, oils and colours, and so on.

There are also a good many scientific exhibits, among which may be noted Sir James Dewar's low temperature research exhibit, in which the complete plant, as employed at the Royal Institution for the production of liquid and solid hydrogen, is shown. Photographs of spectra by Mr. E. C. C. Baly, exhibits from the Lister Institute of Preventive Medicine, also a very complete exhibit from the Wellcome Research Laboratories, and many others which space forbids us to mention.

We do not know whether the catalogue is on sale in this country, but we recommend all interested in the manufacturing and scientific advancement of the country to endeavour to procure a copy; because the exhibits demonstrate that, in spite of the keen competition of Germany and other nations, Great Britain can still claim to be high up in brilliant achievements in chemical and allied sciences. F. M. P.

THE LIMNOLOGICAL STATIONS ON THE LAKE OF BOLSENA.

TWO years ago the executive committee of the Italian Geographical Society determined to undertake the desirable work of preparing an exhaustive monograph on one of the lakes of Italy, and they very naturally selected the Lake of Bolsena for the purpose. Its situation within easy reach of Rome, its size, depth, and geological relations, the beauty of its environment, and the unique charm of the two picturesque volcanic islets Martana and Bisentina, all combine to render the lake attractive.

Before the preliminary operations of the Geographical Society, very little was known about the lake except with regard to the geology and morphology of its basin; the contours of the bottom had been carefully mapped by De Agostini, who had made no fewer than 3000 soundings. No regular observations of the seasonal temperatures of its waters or of the variations in their level, of seiches or of lacustrine plankton, had ever been carried out.

From a preliminary report prepared by Prof. Luigi Palazzo,¹ we learn that limnological stations equipped with Sarasin's limnograph and with other instruments have been established on opposite sides of the lake at Bolsena and at Marta, and that at chosen points in the immediate vicinity five meteorological stations are to yield continuous records of the rainfall and air temperature. A gauge for measuring the height of the water has also been fixed to a pier in the Fiume Marta.

One of the most interesting phenomena of which a continuous record will be kept are the sesse or seiches, the rhythmical oscillations of the surface of the lake,




FIG. 1.-Isola Martana.

which have a regular period of 12 to 15 minutes, and are more conspicuous at Marta than at Bolsena, apparently on account of the position of the former village nearer the major diameter of the lake, and on account of differences in the declivity of the bottom. A rise of the water of 7 inches at Marta was noticed to be correlated with a rise of only 4 inches at Bolsena. On occasions the rise of water may amount to a foot, and the seiches are then so noticeable that the common folk, in their expressive dialect, declare that the lake is panting (trenfia).

We hope that the full reports on the physical problems connected with the lake may soon appear, and that the investigation of the plankton will not be forgotten. R. T. GÜNTHER.

NOTES.

It is proposed to fix a standard time for use upon all Indian railways and telegraphs, which shall be exactly 51 hours in advance of Greenwich time, and to fix for Burma a standard 61 hours in advance of Greenwich. The Government of India has intimated that it is in favour of the adoption of the new standard for general as well as for railway and telegraphic purposes, and is prepared to 1 "La Stazione Limnologica di Bolsena." Pp. 19; 9 figs. 1 pl. (Boll. Soc. Geogr. Ital., v. 1904.)

NO. 1819, VOL. 70]

cooperate in any movement with this end in view; but as the matter is one upon which the local communities should be consulted, the opinions of the Chambers of Commerce upon the proposals are being sought by the Government.

THE death is announced of Dr. Petr Petrovic van der Vliet, emeritus professor of physics at the University of St. Petersburg, aged sixty-five.

At the beginning of next month Prof. H. Battermann, observer at the Berlin Observatory, will take the position of professor of astronomy at Königsberg University, and director of the observatory there.

In a message from Ponta Delgada (Azores) on September 1, Captain Scott states that the Antarctic ship Discovery may be expected to arrive at Spithead about September 10.

A LIFE-SIZED bronze bust of the late Sir Richard Temple was unveiled last week in the parish church of Kempsey, near Worcester, by the Earl of Coventry, Lord Lieutenant of Worcestershire. The inscription is as follows :---" The Right Hon. Sir Richard Temple, Bart., G.C.S.I., C.I.E., D.C.L., LL.D., F.R.S., sometime Governor of Bombay and Finance Minister of India, and M.P. for Evesham and Kingston."

THE Chancellor of the Exchequer has appointed the following gentlemen to serve as members of a committee to inquire into the use of duty-free alcohol for industrial purposes :- Sir Henry Primrose, K.C.B., C.S.I., chairman; Sir William Crookes, F.R.S.; Sir W. H. Holland, M.P.; the Hon. J. Scott-Montagu, M.P.; Mr. Lothian D. Nicholson; Dr. W. Somerville; Dr. T. E. Thorpe, C.B., F.R.S.; and Mr. Thomas Tyrer.

THE fifteenth annual general meeting of the Institution of Mining Engineers will be held at Birmingham on September 14. The following are among the papers to be read, or taken as read :- The mining department of the University of Birmingham, Prof. R. A. S. Redmayne; coalmining in Asturias, Prof. Henry Louis; the problem of Gob-fires, Mr. George Farmer; an improved apparatus for laying the dust in coal-mines, Mr. J. Creswell Roscamp; mine-surveying instruments, part ii., Mr. Dunbar D. Scott; and the problem of dynamic balance, Mr. E. H. Roberton.

THE latest proceedings of the Indian Tea Association contain several items of interest in connection with the proposed scientific experimental station in Assam. We learn from the Pioneer Mail that the scientific adviser of the association recently explained his proposals for the permanent location of his assistant in Assam, for the provision of a laboratory for him, and the initiation of experiments in tea culture under his direct supervision and control. An offer has been made by the agents of the Scottish Assam Tea Company to provide a small bungalow and tea for experiment in the immediate neighbourhood of the bungalow, and further land for experiments as required. It was decided to accept the offer of the Scottish Assam Tea Company, and arrangements have been made for the erection of a laboratory.

In connection with the recent announcement of the death of the Rev. George Pirie, LL.D., professor of mathematics in the University of Aberdeen, the following particulars may be of interest. Dr. Pirie was born at Dyce on July 19, 1843, being the eldest son of the Very Rev. Principal Pirie. His early years were spent at Aberdeen Grammar School, and he afterwards studied at the university in the same town. In 1863 he entered at Queens' College, Cambridge, and three years later took the mathematical tripos, obtaining the degree of fifth wrangler. He was subsequently elected to a fellowship at Queens' College, where he also held office both as mathematical lecturer and as college tutor. In 1878 Dr. Pirie was elected to the chair of mathematics at Aberdeen University, which he held until his death. Dr. Pirie's interest in mathematics does not appear to have carried him much beyond ordinary routine work, as his name does not appear as the author of papers in the leading mathematical journals to which reference has been made in connection with the present notice. He, however, published one text-book, entitled "Lessons in Rigid Dynamics."

Most of our readers remember that the year 1903 was one of unusually heavy rainfall. "British Rainfall" for that year, recently published, contains tables of nearly 4000 stations, and supplies every possible information upon the subject that can be wished for. The work has been issued in practically the same form since 1861, a fact which, we consider, much enhances its value: but the materials have continually increased, and its size has been doubled in the last thirty years. The volume before us has, moreover, several important additions, e.g. a section dealing with the duration of rainfall, and rules for rainfall observers. Special articles deal with the extraordinary excess of precipitation in June (accompanied by useful maps) and with the three wettest years in the annals of "British Rainfall," viz. 1872, 1877, and 1903. Dr. Mill states that only one other year earlier in the nineteenth century can compare with them, and that is 1852. Whereas the average annual rainfall of the British Isles is 39.5 inches, 53 inches fell in 1872, 51 inches in 1877, and 52 inches in 1903, an excess of 32 per cent. The total rainfall over England and Wales during three days, June 13 to 15, is estimated at 5348 million tons.

WE have received from the Government Astronomer of Western Australia (Mr. W. E. Cooke) a copy of the meteorological observations made at the Perth Observatory and other places in the colony during 1902. Morning and evening weather forecasts—the latter intended for newspapers form part of the routine work,' and are very successful; in fact, complete failure is of very rare occurrence. In connection with forecasts, Mr. Cooke states that the prediction of rainfall throughout the interior, for several days in advance, was attended with complete success, and that the experiment indicates a forward step in practical meteorology. In addition to monthly and yearly summaries for a number of stations, the report contains coloured maps showing for each month and for the year the mean distribution of the various elements over the whole of the colony.

In a communication to the Société Française de Physique, No. 216, 1904, M. Bouty describes experiments on the dielectric cohesion of argon and mercury vapour. The dielectric cohesion of argon is exceptionally small, its value being only about one-seventh of that of hydrogen. The smallest trace of impurity increases the value, and the author recommends the measurement of the dielectric cohesion as a means of testing the purity of argon, the sensitiveness of the test being comparable with that of the spectral examination.

WE have received from the author, Dr. F. Braun, 'a reprint of an important paper appearing in the *Physikalische Zeitschrift* (No. 8, pp. 194-9) entitled "Methoden zur Vergrösserung der Senderenergie für drahtlose Tele-NO. 1819, VOL. 70] graphie." Dr. Braun discusses the limits of the possible increase of capacity and voltage—and therefore of energy of the usual sending devices employed in wireless telegraphy, and describes many new arrangements consisting of combinations of capacities and inductances for which considerably greater efficiency is claimed.

DR. BRAUN also sends us a copy of an article on "Herstellung doppelt brechender Körper aus isotropen Bestandteilen" (*Physikalische Zeitschrift*, No. 8, pp. 199–203), in which he suggests that a doubly refracting body may consist in a homogeneous mixture of isotropic particles of two kinds the dielectric constants of which are different, the distribution of the particles being regular, but different in three principal directions. In illustration of the suggestion, experiments are described in which the body consisted of fire-bricks with air spaces between them. On passing plane-polarised electric waves through different thicknesses, the waves on issuing exhibited plane, circular, or elliptic polarisation according to the thickness of the body through which they passed. The experiments were conducted on a somewhat gigantic scale.

IN No. 1, vol. ix., of Terrestrial Magnetism and Atmospheric Electricity, the aims and organisation of the department of international research in terrestrial magnetism of the Carnegie Institution are defined. The director is Dr. L. A. Bauer. Of the first allotment of 20,000 dollars, one half is to be devoted to office expenses, comprising the reduction, discussion, &c., of existing data, the second half being reserved for observational and experimental work. If satisfactory results are obtained during the first year, the same sum of 20,000 dollars is to be granted annually to the department. The aim of the department is to undertake investigations of an international character which are not specifically the subject of inquiry of any one country, such, for instance, as a magnetic survey of ocean areas and unexplored regions, observations of the variation of the earth's magnetism, and magnetic observations in ocean depths and in atmospheric regions.

WE have received Nos. 6 and 7 of the series of monographs now being published under the title of "Attualità scientifiche," by Nicola Zanichelli, of Bologna. No. 6 (pp. 68) is a reprint of a lecture, delivered before the Italian Electrotechnical Association by Prof. Augusto Righi, on our present knowledge of radium. No. 7 (pp. 141) is a useful summary by Lavoro Amaduzzi of the investigations which have hitherto been made of the physical properties of selenium, particularly as regards the variation of its electrical properties under the influence of light; the practical application of the element in the photophone and in telephotography is dealt with in detail. As each monograph is written by a specialist, the series is likely to be of use not only to the general scientific reader, but also to those workers who are investigating the problems dealt with. Thus in the number dealing with radium, there is a description of new forms of the gold-leaf electroscope and of the torsion-balance which are suitable for detecting and measuring minute traces of radio-activity, whilst the treatise on selenium is of particular value on account of the complete bibliography of the subject which it contains. We may note that the earlier numbers of the series deal with the discharge of electricity through gases, with "chemical problems of the new century," with morphological and chemical evolution, and with the biological problem of the determination of sex.

In the Zeits, für Instrumentenkunde for July Messrs. Elster and Geitel describe a new form of apparatus for measuring the radio-activity of soils and of the mud or sediment of thermal springs. The increase in the conductivity of a constant volume of air, which is caused by its exposure, in a metal cylinder, to the action of the radioactive material, is measured by means of a modified form of Exner's electroscope. The especial features introduced into the electroscope are the insulation of the aluminium leaves by means of amber, and the production by means of metallic sodium of a dry atmosphere in the space in which the leaves are suspended. Measurements which were made of the ionising power and of the rate of decay of the emanation of " fango " or mud from the hot springs of Battaglia, would indicate that its activity is due solely to the presence of radium. In a paper contained in the June number of Terrestrial Magnetism and Atmospheric Electricity the same authors put forward the view that the conductivity of the atmosphere is largely, if not entirely, due to a radio-active emanation which issues from the earth's crust. In support of their contention, they have observed that the conductivity of air in closed cellars and in deep holes or wells is sometimes fifty times as great as that of normal air. Their view would also explain the fact that at low barometric pressures the conductivity of the atmosphere is much greater than at higher pressures, for a low pressure would favour the escape, from the fissures of the earth's crust, of the radio-active emanation. It is also possible that the electric phenomena which occur over the crater of a volcano are caused by an active emanation accompanying the vapours issuing from the crater.

WE are indebted to Mr. Quaritch, of Piccadilly, for a copy of a catalogue of rare and valuable works, including many on biological and sporting subjects.

THE report of the Maidstone Museum for 1903 records the capture in Maidstone of an apparently freshly-emerged specimen of the silver-striped hawk-moth (*Chaerocampa celerio*). Although the larva has been from time to time observed in the country, English specimens of this moth are generally considered to be immigrants from the Continent. Other specimens are stated to have been taken in England in 1903, but the last great "celerio-year" was 1885.

THE most striking feature of the report of the Field Columbian Museum for 1902–3 is formed by two plates representing groups—the one of the dibatag, or Clarke's gazelle, and the other of the spotted hyæna—mounted in the museum. Of the dibatag no less than six individuals, of different ages and sexes, are exhibited, one of the bucks being mounted in a characteristic attitude, with the neck and tail erect. It is a matter for regret that funds and space are not forthcoming for mounting groups of this nature in our own Natural History Museum. One day it will be too late to do so. We have also received from the Field Museum copies of two papers by Dr. D. G. Elliot on new mammals.

"DINOSAUR-HUNTING" in the Como Bluffs of Wyoming, according to the graphic description given by Prof. H. F. Osborn in the September number of the *Century Magazine* under the title of "Fossil Wonders of the West," must be an exciting sport, and one in which there are few blank days. The Bone Cabin Quarry, which was accidentally discovered in 1897, seems, indeed, to be the richest deposit of dinosaurian remains hitherto known—so numerous

NO. 1819, VOL. 70]

being the weathered-out bones that the shepherds actually built their huts from the vertebræ and ribs. "Here," writes the author, " are the largest of the giant dinosaurs closely mingled with the remains of the smaller but powerful carnivorous dinosaurs which preyed upon them, also those of the slow and heavy-moving armoured dinosaurs of the period, as well as of the lightest and most birdlike of the dinosaurs. Finely rounded, complete limbs from eight to ten feet in length are found, especially those of the carnivorous dinosaurs, perfect even to the sharply pointed and recurved tips of their toes." From this wonderful mausoleum Prof. Osborn estimates that remains of no less than 73 individuals were obtained by his party; but, inclusive of the weathered-out bones, it may be conjectured that the total must have reached at least 100 head. The area probably represents an old river-bar, the still waters of which arrested the course of the carcases on their seaward journey. The paper is illustrated by excellent restorations from the facile pencil of Mr. C. R. Knight.

Two important contributions to our knowledge of the chimæroid fishes of Japan are made by Prof. Dean in the Journal of the College of Science of Tokyo University (vol. xix., articles 3 and 4). In the first of these the author treats of the two Japanese species of true chimæra (Chimaera phantasma and C. mitsukurii) and their eggcases. Of the former species it is stated that while sometimes the fishermen will catch from twenty to thirty specimens a day in water varying between 50 and 300 fathoms in depth, on other occasions they do not find a single example for days. Although sluggish in their movements when kept in baskets in shallow water (where they soon die), there is reason to believe that in their normal haunts these fishes display considerable activity. Their egg-cases are larger than those of any other species. In the second memoir, Prof. Dean discusses the structure and affinities of the long-snouted chimæra (Rhinochimaera pacifica), which has been made the type of a genus by itself, although there is some doubt whether it is really entitled to generic distinction from Harriotta raleighana, obtained in deep water about 1894 by the Albatross near the Bermudas. The most interesting feature observed in the type specimen of the former was the complete distinctness of the palato-quadratebar from the cranium proper, this being thought at first to indicate that the skull was not of the true autostylic type. Other specimens showed, however, that the feature was not constant, although its existence in even one specimen tends to support the view that the autostylic skull of the Dipnoi is a specialised derivative from the hyostylic type characteristic of the fringe-finned ganoids.

THE most recent addition to the literature of cotton cultivation issued by the Imperial Department of Agriculture for the West Indies constitutes No. 31 of the pamphlet series, and is entitled the "A.B.C. of Cotton Planting." The method is adopted of providing the information in the form of question and answer, which combines brevity and precision.

CONTINUING his researches into the parthenogenetic development of embryos of *Thalictrum purpurascens*, Mr. Overton states in the May number of the *Berichte der deutschen botanischen Gesellschaft* that in these cases no reduction takes place in the number of chromosomes. The list of plants for which parthenogenesis has been established includes *Antennaria alpina*, species of Alchemilla, and *Taraxacum officinale*. In the first part of the Bulletin of the Imperial Society of Naturalists of Moscow, Mr. J. Gerassimow adds another paper to his contributions to the physiology of the cell. In cultures of Spirogyra crassa and allied species he obtained abnormal cells, without nuclei, or with excess of nuclear matter, or with two nuclei, by cooling the cultures in which the filaments were in an active stage of division. The result of changing the proportion of nuclear substance to cell contents was to cause irregularity of growth, so that where the nuclear substance was in excess, cell division was retarded, but general growth accelerated.

WE have received a copy of a pamphlet entitled the "Advantages of Ambidexterity," which may be obtained from Messrs. Sampson Low, Marston and Co., Ltd., price 6d. The booklet contains a lecture, delivered before the Ambidextral Culture Society by the honorary secretary, Mr. John Jackson, dealing with the "advantages accruing to any and every individual who may acquire the faculty of using both hands with equal facility."

An unpretentious magazine has just appeared under the title of *Discovery*; and it merits encouragement because its aims are to publish trustworthy information on scientific and other topics. In the first number, Dr. J. Oldfield writes on diet, Dr. Edith Temple Orme on the modern education of women, Mr. A. A. Buss on spectroscopy, and Mr. A. C. D. Crommelin on the total solar eclipse of August 30, 1905. Other subjects of popular interest are dealt with in shorter contributions. The editor is Mr. G. McKenzie Knight, and the London agents Messrs. Bensberg Bros., 7 Electric Parade, Seven Sisters Road, N.

THE Cambridge Scientific Instrument Company has just issued a useful illustrated list under the title "Technical Thermometry." It is a new, revised, and enlarged edition of an earlier catalogue entitled "The Measurement of Temperature by Electrical Means." Copies of the list may be obtained on application to the company. Among the chief contents may be mentioned sections dealing with electrical resistance thermometers, thermoelectric thermometers, continuous temperature recorders, and electrical resistance furnaces. The excellent illustrations and full descriptions will render the list very serviceable to teachers and investigators.

OUR ASTRONOMICAL COLUMN.

THE LINE SPECTRUM OF COPPER.—Some exceedingly interesting results have been obtained by Mr. A. S. King at Bonn during a detailed study of the line spectrum of copper under many various conditions of arc and spark discharges. Mr. King suggests that an accurate knowledge of the conditions which produce spectral changes can only be obtained by the detailed study of each element under every possible condition of temperature, vapour pressure, and electrical excitation, and to this end he has commenced with the line spectrum of copper.

He found that on using a high voltage, but small current, in producing the arc spectrum, the "spark" lines were shown on his photographs, and he attributes this phenomenon to the frequent interruptions of the arc producing electrical conditions similar to those obtaining in the spark discharge. Again, in the spark, he photographed the spectrum of the green luminous vapour outside the direct path of the spark, and found that whilst the air spectrum was almost entirely eliminated, there were very few changes amongst the intensities of the copper lines. As this outer layer would have, presumably, the same electrical conditions as, but a lower temperature than, the spark track, he suggests that the experiment affords strong evidence that the electrical condition, rather than the vapour density or

NO. 1819, VOL. 70]

the temperature, is the governing factor in producing the various types of spectra.

Mr. King gives a table of the lines which he has studied, showing the behaviour of each line under the different conditions, and he also describes the experimental methods and the results obtained when the temperature, pressure, &c., were varied (*Astrophysical Journal*, No. 1, vol. xx.).

EPHEMERIS FOR THE RETURN OF ENCKE'S COMET.—A further extract from the ephemeris for the approaching return of Encke's comet, published by MM. Kaminsky and Occulitsch in No. 3962 of the Astronomische Nachrichten, is given below :—

			Eph	eme	ris o	h. (M	.T.	Ber	lin).	
1904		a (app.) h. m. s.			δ (app.)			log r	log ∆	
Sept.	8		I 49	33		+24	59		0'3183	 0'1097
,,	12		I 46	38		+25	34		0.3094	 0.0858
	16		I 43	6		+26	8		0.3005	 0.0221
,,	20		1 38	20		+26	41		0.2000	 0.0266
,,	24		I 32	21		+27	12		0'2806	 9'9974
,,	28		I 25	I		+27			0'2702	 9'9677
Oct.	2		I 16	12		+ 28	3	**	0.2293	 9'9377

According to the above, the comet should apparently be situated about half-way between β Arietis and α Triangulum on September 18, and, travelling thence in a W.N.W. direction, it should arrive very near to ν Piscium on October 2.

SUPPOSED RELATION BETWEEN SUN-SPOT MINIMA AND MAXIMA INTENSITIES.—From an analysis of Wolfer's relative numbers, M. Angot believes that he has discovered a connection between the intensity of a sun-spot minimum and the intensity of the succeeding maximum. According to a table prepared by him, and published in

According to a table prepared by him, and published in No. 4 (1904) of the *Comptes rendus*, a minimum during which the number of spots is very small is followed by a maximum in which the spots are correspondingly few.

In accordance with this theory, the maximum now approaching should be a feeble one, the relative number for the spots not exceeding 70 or 80, because the relative number for the past minimum was very small, viz. about $3 \cdot 0$.

EPHEMERIS FOR COMET TEMPEL₂.—A continuation of the ephemeris for Tempel's second comet during the approaching apparition, taken from the daily ephemeris published by M. Coniel in No. 3962 of the Astronomische Nachrichten, is given below :—

Ephemeris 12h. (M.T. Paris).

aspirenterte saint (estat a strieft								
1904		a app.		δ app.	log. A		$1: r^2 \Delta^2$	
		h. m. s.		0 /				
Sept. 7		15 7 9		- IO I2		0'2361	0'142	
,, II		15 16 36		- II 22		0'2380	0'143	
,, 15		15 26 26		- 12 30		0.2398	0'145	
		15 36 39		-13 38		0.2416	0'147	
		15 47 15		- 14 44		0'2433	0'149	
		15 58 14		- 15 49		0'2450	0'151	
Oct. I		16 9 37		- 16 53		0.2467	0'152	
,, 5		16 21 22		- 17 53		0'2484	0'154	

The comet is due at perihelion early in November. On September 9 it should apparently be between one and two degrees south of β Libræ, and on October 2 about one degree south of ϕ Ophiuchi. As this comet is likely to be only a faint object during this apparition, it may be a difficult one for observers in this country.

DIRECTION OF THE SUN'S PROPER MOTION.—In No. 3961 of the Astronomische Nachrichten Prof. Kobold discusses the proper motions of 144 stars chiefly taken from the catalogues of Porter and Bradley.

From the discussion he deduces the position of the antiapex of the Sun's-Way, and finds it to be a point near to α Argus having as its coordinates

$A = 159^{\circ} \cdot 6, D = -54^{\circ} \cdot 7.$

As a general result, he states that the stars, of which the motions are perpendicular to the parallactic motion, are situated in preponderating numbers in a zone which passes through the apex and anti-apex, and runs perpendicular to the plane of the Milky Way, the point towards which they appear to be travelling being situated near to α Argus.

THE BRITISH ASSOCIATION. SECTION I.

PHYSIOLOGY.

OPENING ADDRESS BY PROF. C. S. SHERRINGTON, M.A., D.Sc., M.D., LL.D., F.R.S., PRESIDENT OF THE SECTION.

Correlation of Reflexes and the Principle of the Common Path.

It has been lightly said that this Association meets to cultivate less muses than amusements. The two are compatible, and here happily the muses not merely nine, but ten; for we surely include among the muses "Physiologia." Here in Cambridge our muse admits frankly that a mistake has been made about Parnassusit is not a mountain but a flat place, almost fenny, once worried by mosquitoes, and now immune from all worries.

Perhaps the confusion between Parnassus and a mountain was due to the Gog-Magog hills. Those hills our muse has haunted and still haunts. She has votaries there; among them one who instituted her worship in this place, a teacher whose powerful appeal attracted disciples from all sides, one whose enthusiasm was, moreover, never narrowed to a single science alone, but floods all biology. With Cambridge and Physiology the name of Sir Michael Foster rises to the lips as an indissoluble sequence. So it will ever be; and it must give him pleasure, as it gives us, to have for his successor here one of his first pupils, one associated far and wide with that which Physiology treasures as always golden, the discovery of imperishable facts.

When this Section last met, two years ago, its President, Prof. Halliburton, reviewed for us the existing position of chemical physiology. We cannot from the nervous system draw themes of such general attractiveness as the new biochemistry, with its startling reactions, its varied hypotheses, its toxophores, haptophores, amboceptors, and other fairy-like agents.

Physiology studies the nervous system from three main points of view. One of these regards its processes of nutrition. Nerve-cells, as all cells, lead individual lives, breathe, dispense their own stores of energy, repair their own substantial waste, are, in short, living units, each with a nutrition more or less centred in itself. The problems of nutrition of the nerve-cell and of the nervous system, though partly special to this specially differentiated form of cell life, are, on the whole, accessible to the same methods as is nutrition in other cells and in the body as a whole.

But beside the essential functions common to all living cells, the cells of the nervous system present certain which are specialised. Among properties of living matter, one by its high development in the nerve-cell may be said to characterise it. I mean the cell's transmission of excitement spatially along itself and thence to other cells. This "conductivity" is the specific physiological property of nerve-cells wherever they exist. Its intimate nature is, therefore, a problem coextensive with the existence of nervecells, and enters as a factor into every question concerning the specific reactions of the nervous system.

Thirdly, physiology seeks in the nervous system how by its "conductivity" the separate units of an animal body are welded into a single whole, and from a mere collection of organs there is constructed an individual animal.

This third line of inquiry, though greatly needing more data from the second and the first, must in the meantime go forward of itself. It is at present busied with many questions that seem special—hence its work is generally catalogued as Special Physiology. But it includes general problems. In the time before us I would venture to put before you one of these.

When we regard the nervous system as to this, which I would term its *integrative* function, we can distinguish two main types of system according to the mode of union of the conductors—(i.) the *nerve-net* system, such as met in Medusa and in the walls of viscera, and (ii.) the synaptic system, such as the cerebro-spinal system of Arthropods and Vertebrates. In the integrative function of the nervous system the unit mechanism is the *reflex*. The chain of conduction in the reflex is a nervous arc, running from a receptor organ to an effector organ, *e.g.* from a sense-organ to a limb-muscle. We may still, I think, conveniently

NO. 1819, VOL. 70]

accept the morphological units termed neurones as units of construction of the reflex arc. It may be that these neurones are in some cases not unicellular but pluricellular. That question need not detain us now. Accepting the neurone as the unit of structure of the reflex chain, the characteristic of the synaptic system is that the chain consists of neurones jointed together in such a way that conduction along the chain seems possible in one direction only. These junctions of the neurones are conveniently termed synapses. The irreversible direction of the conductivity along the neurone chain is probably referable to its synapses. This irreciprocity of conduction especially distinguishes the synaptic nervous system from the nerve-net system.

The first link of each reflex chain is a neurone which starts in a receptor organ, *e.g.* a sense-organ. A receptive field, *e.g.* an area of skin, is always analysable into receptive points, and the initial nerve-path in every reflex arc starts from a receptive point or points. A single receptive point may play reflexly upon quite a number of different effector organs. It may be connected through its reflex path with many muscles and glands in various parts. Yet all its reflex arcs spring from the one single shank, so to say; that is, from the one afferent neurone that conducts from the receptive point at the periphery into the central nervous organ. This neurone dips at its deep end into the great central nervous organ, the cord or brain. There it enters a vast network of conductive paths. In this network it forms manifold connections. So numerous are its potential connections there, that, as shown by the general convulsions induced under strychnia-poisoning, its impulses can discharge practically every muscle and effector organ in the body. Yet in normal circumstances the impulses conducted by it to this central network do not irradiate there in all directions. Though their spread over the conducting net-work does, as judged by the effects, increase with increase of stimulation of the entrant path, the irradiation remains limited to certain lines. Under weak stimulation of the entrant path these lines are sparse. The conductive network affords, therefore, to any given path entering it some communications that are easier than others. This canalisation of the network in certain directions from each entrant point is sometimes expressed, borrowing electrical terminology, by saying that the conductive network from any given point offers less resistance along certain circuits than along others. This recognises the fact that the conducting paths in the great central organ are arranged in a particular pattern. The pattern of arrangement of the conductive network of the central organ reveals somewhat of the integrative function of the nervous system. It tells us what organs work together in time. The impulses are led to this and that effector organ, gland or muscle, in accordance with the pattern. The success achieved in the unravelling of the conductive patterns of the brain and cord is shown by the diagrams furnished by the works of such investigators as Edinger, Exner, Flechsig, van Gehuchten, v. Lenhossek, v. Monakow, Ramon, and Schäfer. Know-ledge of this kind stands high among the neurological advances of our time.

But we must not be blind to its limitations. The achievement may, though more difficult, be likened to tracing the distribution of blood-vessels after Harvey's discovery gave them meaning, but before the vasomotor mechanism was discovered. The blood-vessels of an organ may be turgid at one time, constricted almost to obliteration at another. With the conductive network of the nervous system the temporal changes are even greater, for they extend to absolute withdrawal of nervous influence. Our schemata of the pattern of the great central organ take no account of temporal data. But the pattern of the web of conductors from moment to moment. In any active part it is a web that shifts from one pattern to another, from a first to a second, from a second to a third, then back perhaps to the first, and then to a fourth, and so on backwards and for-wards. As a tap to a kaleidoscope, so a new stimulus that strikes the central organ causes it to assume a partially new pattern. The pattern in general remains, but locally the patterns are in constant flux of back and forward change. These time-changes offer, I venture to think, a study important for understanding the integrative function of the nervous system.

If we regard the nervous system of any higher organism from the broad point of view, a salient feature in its archi-tecture is the following. At the commencement of every reflex arc is a receptive neurone, extending from the receptive surface to the central nervous organ. That neurone forms the sole avenue which impulses generated at its receptive point can use whithersoever may be their distant destination. That neurone is therefore a path exclusive to the impulses generated at its own receptive points, and other receptive points than its own cannot employ it.

But at the termination of every reflex arc we find a final neurone, the ultimate conductive link to an effector organ, gland or muscle. This last link in the chain, e.g. the motor neurone, differs obviously in one important respect from the first link of the chain. It does not subserve exclusively impulses generated at one single receptive source alone,

but receives impulses from many receptive sources situate in many and various regions of the body. It is the sole path which all impulses, no matter whence they come, must travel if they would reach the muscle-fibres which it Therefore, while the reioins. ceptive neurone forms a private path exclusive for impulses of one source only, the final or efferent neurone is, so to say, a public path, common to impulses arising at any of many sources in a variety of receptive regions of the The same effector organ body. stands in reflex connection not only with many individual re-ceptive points, but even with many various receptive fields. Reflex arcs arising in manifold sense-organs can pour their influence into one and the same muscle. A limb-muscle is the terminus ad quem of nervous arcs arising not only in the right eye but in the left, not only in the eyes but in the organs of smell and hearing; not only in these, but in the geotropic labyrinth, in the skin, and in the muscles and joints of the limb itself and of the other limbs as well. Its motor nerve is a path common to all these.

Reflex arcs show therefore the general feature that the initial neurone is a private path exclusive for a single receptive point; and that finally the arcs embouch into a path leading to an effector organ, and that this final path is common to all receptive points wheresoever they may lie in the body, so long as they have any connection at all with the effector organ in question. Before finally converging upon the motor neurone arcs usually converge to

some degree by their private paths embouching upon internuncial paths common in various degree to groups of private paths. The terminal path may, to distinguish it from internuncial common paths, be called the final common path. The motor nerve to a muscle is a collection of such final common paths.

Certain results flow from this arrangement. One seems the preclusion of qualitative differences between nerveimpulses arising in different afferent nerves. If two conductors have a tract in common, there can hardly be qualitative difference between their modes of conduction.

A second result is that each receptor being dependent for communication with its effector organ upon a path not exclusively its own but common to it with certain other receptors, that nexus necessitates successive and not simul-

it to different effect.

Let us consider this for a moment. Take the primary retinal reflex, which moves the eye so as to bring the fovea to the situation of the stimulating image. From all the receptors in each lateral retinal half rise reflex arcs with a final common path in the nerve of the opposite rectus lateralis. Suppose simultaneous stimulation of two of these retinal points, one nearer to, one farther from, the fovea. If the arcs of both points pour their impulses into the final common path together, the effect must be a resultant of the two discharges. If these sum, the shortening of the muscle will be too great and the fovea swing too far for either point. If the resultant be a compromise between the two individual effects, the fovea will come to lie between the two points of stimulation. In both cases the result obtained would be useless for the purposes of either. Were

taneous use of the common path by various receptors using

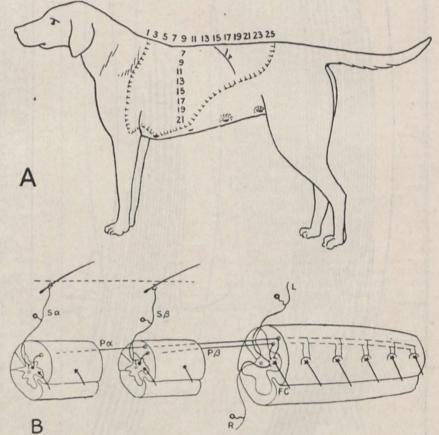



FIG. 1.—The Scratch Reflex. A.—The "receptive field," as revealed after low cervical transection, a saddle-shaped area of dorsal skin, whence the scratch reflex of the left hind limb can be evoked. ℓr marks the position of the last rib. B.—Diagram of the spinal arcs involved. L, receptive or afferent nerve-path from the left foot; R, receptive nerve-path from the opposite foot; sa, s β , receptive nerve-paths from hairs in the dorsal skin of the left side; FC, the final common path, in this case the motor neurone to a flexor muscle of the hip; Pa, P β , proprio-spinal neurones.

there to occur at the final common path summation of the impulses received from two unlike receptors, there would result in the effector organ an action useless for the purposes of either.

When two stimuli are applied simultaneously which would evoke reflex actions that employ the same final common path in different ways, in my experience one reflex appears without the other. The result is this reflex or that reflex, but not the two together. Excitation of the afferent root of the eighth or seventh cervical nerve of the monkey evokes reflexly in the same individual animal, sometimes flexion at elbow, sometimes extension. If the excitation be preceded by excitation of the first thoracic root, the result is almost always extension; if preceded by excitation of the

NO. 1819, VOL. 70

sixth cervical root, it is almost always flexion. Yet although the same root may thus be made to evoke reflex action of the flexors or of the extensors, I have never seen it evoke contracGood opportunity for study of this correlation between reflexes is given in the "scratch reflex." When the spinal cord has been transected in the neck, this reflex in a few



IG. 2.—Interference between the reflex action of the left hip flexor, FC, caused by the nervous arc from the left foot (L, Fig. 1 B) and the scratch reflex. The stimulation of the dorsal skin (Fig. r A) inducing the scratch reflex began at the beginning of the notch in the signal line s, and continued throughout the period of that notch. Later, for the period marked by the notch in the signal line L the stimulation of the foot was made. This latter stimulation interrupts the clonic scratch reflex in the manner shown. The time is registered above in fifths of seconds. The tracing reads from left to right. It is note-worthy that the interruption of the scratch reflex by the foot reflex is not established directly the foot stimulus begins, and that it outlasts for a short time the application of the foot stimulus.

tion in both flexors and extensors in the same reflex response. Of the two reflexes on extensors and flexors respectively, either the one or the other results, but not the two together.

NO. 1819, VOL. 70

with the spinal segments containing the motor neurones for the flexor muscles of the hip, and knee, and ankle. The course of these long fibres can be traced and their number

remain intact.

movement is rhythmic flexion at hip,

such as rubbing the skin, or pulling lightly on a hair. The nerve-endings which generate the reflex lie in the surface layer of the skin, about the roots of the hairs. A convenient

trode is applied to some indifferent part of the surface elsewhere, and a stigmatic pole is brought to some

a minute needle with fine wire

of the hip. If we record their rhythmic contraction we obtain tracings as in Figs. 2, 3, 4. A series of brief contractions succeed one another at a certain rate, the frequency of which is independent of

tractions are presumably brief tetani. The stimulus to the hair-bulbs of the shoulder throws into action a lumbar spinal centre, innervating the hipflexor much as the bulbar respiratory centre drives the spinal phrenicus In the case of the respir-

atory muscle the frequency of the rhythm is, however, much less. This reflex is unilateral : stimu-lation of the left shoulder evokes scratching by the left leg, not by the right. Search in the spinal cord for the path of the reflex demonstrates that a lesion breaking through one lateral half of the cord anywhere between shoulder and leg abolishes

the ability of the skin of that shoulder to excite the scratch reflex, but leaves intact the reflex of the opposite,

In the lateral half of the spinal cord which the reflex path descends, severance of the dorsal column does not interfere with the reflex; nor does severance of the ventral and the dorsal columns together of that side; no more does severance of the grey matter in addition. But severance of the lateral part of the lateral column itself permanently abolishes the conduction of the reflex; and it does so

even if all the other parts of the cord

reflex therefore descends the lateral part of the lateral column. I enter into these details because they help

toward the construction of the reflex arc involved. For in the lateral part of the lateral column one has proved by "successive degeneration" that long fibres exist directly connecting the spinal segments of the shoulder

The path of the

that of the stimulation.

centre.

shoulder.

The con-

462

counted. We thus arrive at the following reflex chain for the scratch reflex : (i.) The receptive neurone (Fig. 1 B, sa), spinal segment in the shoulder.

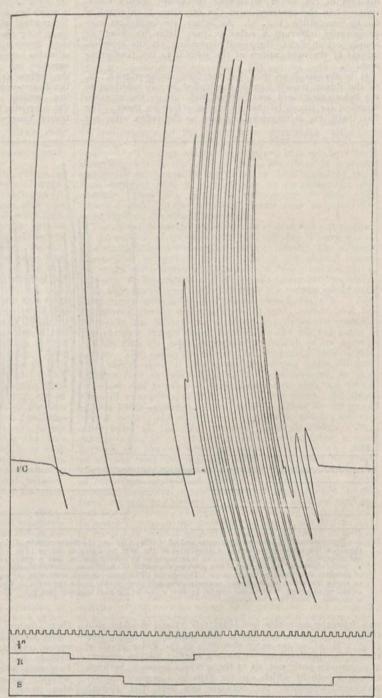
This is the exclusive or private path of the arc. (ii.) The long descending proprio-spinal neurone (Fig. 1 B, Pa), from the shoulder segment to the grey matter of leg segments. (iii.) The motor neurone (Fig. 1 B, FC), from the spinal segment of the leg to the flexor muscles. This last is the final common path. The chain thus consists of three neurones. It enters the grey matter twice, that is, it has two neuronic junctions, two synapses. It is a *disynaptic* arc

Now if, while stimulation of the skin of the shoulder is evoking the scratch reflex, the skin of the hind foot is stimulated (Fig. 2), the scratching is arrested. Stimulation of the skin of the hind foot by any of various stimuli that have the character of threatening the part with damage causes the leg to the part with damage the foot up. This be flexed, drawing the foot up. reflex response to noxious stimuli of the foot is one of great potency. The draw-ing up of the foot is effected by strong tonic contraction of the flexors of ankle, knee, and hip. In this reaction the reflex arc is (i.) the receptive neurone (Fig. 1 B, L) (nociceptive) from the foot to the spinal segment, (ii.) perhaps a short intraspinal neurone, and (iii.) the motor neurone (Fig. 1 B, Fc) to the flexor muscle, *e.g.* of hip. Here, there-fore, we have an arc which embouches into the same final common path as $s\alpha$. The motor neurone FC is a path common to it and to the scratch reflex arcs; both arcs employ the same effector organ, a hip flexor. And, as you see, a condition for one reflex is the absence of the other.

The channels for both reflexes finally embouch upon the same common path. The flexor effect specific to each differs strikingly in the two cases. In the scratch reflex the flexor effect is an intermittent contraction of the muscle, in the nociceptive reflex it is steady and maintained. The accompanying tracing (Fig. 2) shows the result of conflict between the two reflexes. The one reflex displaces the other from the common path. There is no com-promise. The scratch reflex is set aside by that of the nociceptive arc from the foot. The stimulation which previously sufficed to evoke the scratch reflex is no longer effective, though it is continued all the time. But when the stimulation of the foot is discontinued the scratch reflex returns. In that respect, although there is no enforced inactivity, there is inhibition. There is interference between the two reflexes, and the one is inhibited by the other. Though there is no cessation of activity in the motor neurone, one form of activity that was being impressed upon it is cut out and another takes its place. A stimulation of the foot too weak to cause more than a minimal reflex movement will often suffice to completely interrupt or cut short, or prevent onset

of, the scratch reflex.

flexion of its own leg and extension of the opposite. In numerous instances reflex contraction of one set of muscles from the skin to the spinal grey matter of the corresponding | is accompanied by reflex relaxation of their antagonists.



3.—Interference of the reflex from the skin of the opposite foot with the scratch reflex, FC, the flexor muscle of the left hip (Fig. 1 B, FC) R, the signal line the notch in which marks the beginning, continuance, and conclusion of a skin stimulation of the right foot (Fig. B, B, S, signal line similarly marking the period of stimulation of the skin of the left shoulder (Fig. 1 B, sa). The ability of stimulus s to produce the scratch reflex takes effect only on concluding stimulus R; that is, s obtains connection with the *final common fath* (the motor neurone of the flexor muscle) only on R's relinquishing it. Stimulus R, while excluding s from FC, causes slight contraction of FC's antagonist, and coincident slight relaxation of FC itself. Time in fifths of seconds. Read from left to right. FIG.

Suppose, again, during the scratch reflex, stimuli applied to the foot, not of the scratching but of the opposite side (Fig. I B, R). Stimulation (nociceptive) of the foot causes | The antagonistic muscle is thrown out of action. If, when the left leg is executing the scratch reflex, the right foot is stimulated, the scratching, involving as it does the left

NO. 1819, VOL. 70]

leg's flexors, is cut short concomitantly with or preparatory to the entrance into contraction of their antagonists, the left extensors. Fig. 3 shows a record of this. This inhibition of the flexor scratching movement occurs sometimes when the contraction of the extensors is minimal or hardly perceptible (Fig. 3). As before, the inhibition may temporarily interrupt a reflex or may delay its onset, or simply cut it short, the result depending on the time relations of the applications of the stimuli to the conflicting arcs.

It is obvious from this that the final common path, FC, to the flexor muscle can be controlled by, in addition to the before-mentioned arcs, others that actuate the extensor muscles, for it can be thrown out of action by them. The final path, FC, is therefore common to the reflex arcs, not

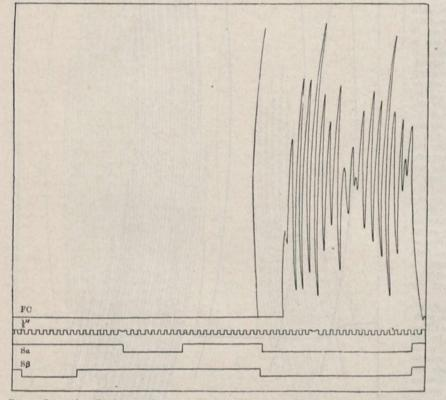


FIG. 4.—Summation effect between the arcs sa and s β of Fig. r B. FC the flexor muscle of the hip. sa the signal line marking the period of stimulation of the skin belonging to arc sa (Fig. r B) of the shoulder skin. The strength of stimulus is arranged to be subminimal, so that a reflex response in FC is not obtained. s β , the signal line marking the period of stimulation, also subminimal, of a point of shoulder skin 8 centimetres from sa. Though the two stimuli applied separately are each unable to evoke the reflex, when applied contemporaneously they quickly evoke the reflex. The two arcs sa and s β therefore reinforce one another in their action on the final common path FC. Time in fifths of seconds. Read from left to right.

only from the same-side foot (Fig. 1 B, L) and shoulder skin (Fig. 1 B, sa, s β), but also to arcs from the opposite foot (Fig. 1 B, R), in the sense that it is in the grasp of all of them. In this last case we have a conflict for the mastery of a common path, not, as in the previous instance, between two arcs both of which use the path in a pressor manner although differently, but between two arcs that, though both of them control the path, control it differently, one in a pressor manner heightening its activity, the other in a depressor manner lowering or suppressing its activity. I said that the scratch reflex is unilateral. If the right

I said that the scratch reflex is unilateral. If the right shoulder be stimulated, the right hind-leg scratches; if the left shoulder be stimulated, the left hind-leg scratches. If both shoulder's be stimulated at the same time, one or the other leg scratches, but not the two together. The one reflex that takes place prevents the occurrence of the other. The reason is, that although the scratch reflex appears unilateral it is not strictly so. Suppose the left shoulder stimulated. The left leg then scratches. If the right leg

NO. 1819, VOL. 70]

is then examined it is found to present slight, steady extension with some abduction. This extension of the leg which accompanies the scratching movement of the opposite leg contributes to support the animal on three legs while it scratches with the fourth.

Suppose stimulation at the left shoulder evoking the scratching movement of the left leg, and the right shoulder then appropriately and strongly stimulated. This latter stimulus often inhibits the scratching movement in the opposite leg and starts it in its own. In other words, the stimulus at the right shoulder not only sets the flexor muscles of the leg of its own side into scratching action, but it inhibits the flexor muscles of the opposite leg. It throws into contraction the extensor muscles of that leg. In the previous example there

was a similar co-ordination. The motor nerve to the flexor muscle is therefore under the control not only of the arcs of the scratch reflex from the homonymous shoulder, but of those from the crossed shoulder as well. But in regard to their influence upon this final common path, the arcs from the homonymous shoulder are opposed. The influence of the latter depresses or suppresses activity in the common path.

Experiments by Verworn disallow any view that this kind of depression has its field in the motor nerve itself. Many circumstances connect it with the place where the converging neurones come together in the grey matter at commencement of the common path. The field of competition between the rival arcs seems to lie in the grey matter, where they impinge together upon the final or motor neurone. That is equivalent to saying that the essential seat of the phenomenon is the synapse between the motor neurone and the axone-terminals of the penultimate neurones that converge upon it. There some of these arcs drive the final path into one kind of action, others drive it into a different kind of action, and others again preclude it from being activated by the rest.

My diagram (Fig. 1 B) treats the final common path as if it consisted of a single individual neurone. It is, of course, not so. The single neurone of the diagram stands for several thousands. It may be objected that in the various given actions

these motor neurones are implicated in particular sets —one set in one action, one set in another. That view seems unlikely. In the scratch reflex, I think we can exclude it. The rhythm of that reflex has the same frequence whether it be excited strongly or feebly: thus, whether the extent of the contractions be great or small they recur with practically the same frequence. That a muscle contracts feebly under feeble stimulation of its nerve may be due in some cases to a fraction only of the nervefibres and muscle-fibres of the preparation being then active. But in the scratch reflex the whole group of motor neurones seem to act, even when the grade of contraction exhibited is quite weak. Let the reflex be excited by stimulation of the skin-point sa (Fig. 1 B), and let the stimulus be weak, producing only a feeble reflex. Then let another skin-point, s β (Fig. 1 B), be stimulated while sa is being stimulated, and let the stimuli at $s\beta$ be timed so as to fall alternately with those applied at sa. Then if the two paths impinge on two different sets of units in the compound group of motor neurones, evidence of two rhythms should appear, for the muscle-fibres can respond to a much quicker rhythm than the four per second. But in result the rhythm remains unquickened and unaltered. Either sa prevents the access of s β to the motor nerones of FC, or sa's reflex having impressed its own tempo on the neurones of FC, the stimuli from s β fall within a refractory period of the neuronic apparatus. On either supposition, sa and s β must play upon the same individual neurones of the final path. A like result is given by all other points I have tried in the receptive field of the scratch reflex. Again, in the inhibitions previously mentioned, when there occurs the tonic contraction or the relaxation of the flexor we find no intermittent contraction of the scratch reflex grafted on them, as would be the case were that intermittent contraction still involving some part of the whole muscle. These various reflexes seem to treat the final common path as a unit. The diagram therefore seems justified in representing the common path, FC, as a unit. We have no time to multiply further now the categories

We have no time to multiply further now the categories of reflexes playing upon the final common path FC. I might cite the deep reflex arc which arises in the muscles themselves and is answerable for the mild reflex tonus that even in the spinal animal maintains the tonic posture of the limb. Or, instead of having taken arcs that arise in the skin of the foot, we might have taken others arising above the knee, and traced a reflex influence different from the arcs arising in the foot, but yet playing upon the same final common path; or we might have taken arcs from the skin of the tail, that inhibit the reflex; or from the fore feet, or the ears.

There is, however, one instance of action upon this final common path FC which I would quote. Suppose, while the scratch reflex is being elicited from a point at the shoulder, a second point, say 10 centimetres distant, but also in the dorsal field of skin, is stimulated. The stimulation at this second point favours the reaction from the first point. This is well seen when the stimulus at each point is of subminimal intensity. The two stimuli, though each unable separately to invoke the reflex, do so when applied both together (Fig. 4). This is not due to overlapping spread of the feeble currents about the stigmatic poles of the two circuits used. Mere cocainisation of either of the two skinpoints annuls it. Moreover, it occurs when purely mechanical stimuli are used. It is evident that the arcs from the two points, e.g. sa and s β (Fig. 1 B), have such a mutual relation that reaction of one reinforces reaction of the other, as judged by the effect upon the *final common path* FC. Such mutual reinforcement is usual between reflexes of identical species evoked from one and the same receptive field, e.g. the nociceptive of the foot.

Not for all the arcs arising in the receptive field of the scratch reflex can, in my experience, this mutual reinforcement be demonstrated. There seems a gradual fall in reinforcing power as the distance between the receptors of the arcs increases. In this connection the following point is noteworthy. The scratch reflex carries the foot broadly toward the place of stimulation. In the spinal dog the reflex does not succeed in bringing the foot actually to the irritated point, yet when the irritation is far forward the foot is carried further forward, and when the irritation is far back the foot is carried further back. A scratch reflex evoked by a stimulus applied far back and high up in the dorsal skin is therefore not wholly like a scratch reflex evoked from far forward and low down. Now, the mutual reinforcement between the scratch reflex arcs in their action on the final common path FC seems greater the greater the likeness between the reflexs gradually decreases as the interval between their receptive points at the skin surface becomes wider. Whether coalition fades into mere indifference, or passes over into antagonism, my observations as yet do not say. But there are various receptive regions of the body surface that do, in the spinal dog, appear indifferent for the scratch reflex. Were it not that the nervous system is perforce mutilated in the "spinal" animal, the number of these indifferent arcs might be fewer. In presence of the arcs of the great projicient receptors and the brain there can be few receptive points in the body the activities of which are totally indifferent one to another. Correlation of the activities of arcs from receptive points widely apart is the crowning contribution of the brain toward the nervous integration of the individual.

In the case before us, then, the final common path—the motor neurone—to the hip flexor muscle is played upon by various categories of reflex spinal arcs. Of those mentioned, one category (i.), the nociceptive from the leg itself, induces strong, steady contraction in the muscle. A second (ii.), the scalptor or scratching from the dorsal skin, induces rhythmic contraction in the muscle. A third (iii.), from the deep structures of the limb itself, induces the mild enduring contraction known as spinal tonus. A fourth (iv.), e.g. the nociceptive from the opposite foot, depresses the activity of the muscle probably by excluding from it the activity of the other arcs which would excite the final path, the motor neurone. And there are many more we could trace from various regions of the body; also, pyramidal and other influences from brain for which our final path is likewise common. The arcs within one category may reinforce each other's action on the common path, but those in separate categories are generally correlated in their action on their final common path in such a way as to antagonise one another. They are rivals for possession of their final common path, rivals as retinal points may be rivals for possession of the visual sensorium.

The extent to which in the nervous system this competition for possession of the common path obtains is very great. The multiplicity of the conflict seems extreme. The afferent fibres-that is, private paths-entering the central organ are much more numerous than are the final common paths. We owe to Donaldson and his pupils enumerations which show that the afferent fibres entering the human spinal cord three times outnumber the efferent which leave it. Add the cranial nerves and the so-called optic nerves, and we may take the afferent fibres to be five times the greater. The receptor system bears therefore to the efferent paths a relation like the wide ingress of a funnel to its narrow The simile is bettered by supposing that within egress. the general systemic funnel the conducting paths of each receptor may be represented as a funnel inverted, so that its wider end is more or less co-extensive with the whole plane of emergence of the final common paths. All these private paths converge in the nervous system to the great central organ, the spinal cord and brain, whence on the other hand all the final common paths irradiate. This central organ is, to return to our earlier metaphor, a vast network the lines of which follow a certain pattern. But, as we see from the instances cited-more could be given abundantly, had we time-the pattern is unstable, the details We might of connection shift from moment to moment. compare the central organ with a telephone exchange, where from moment to moment the connections between starting and end points are changed to suit passing requirements. In order to realise the exchange at work, one has to add to its purely spatial plan the temporal datum that within certain limits the connections of the lines shift to and fro. The connections of any entrant path not only offer different degrees of resistance, but their resistances, both absolutely and relatively, vary from occasion to occasion. It is not merely that general conditions of nutrition, of blood-supply, &c., affect these resistances. The functional conductive activity of the nervous organ itself produces from moment to moment the temporary opening of some connections and the temporary closing of others. A good example is the "reciprocal innervation" of antagonistic muscles—when one muscle of the antagonistic couple is thrown into action the other is thrown out of action. This is only a widely spread special case of a general principle. The general principle is the mutual interaction of arcs which embouch upon one and the same common path. Unlike arcs have successive use, but not simultaneous use of the common path. Like arcs mutually reinforce each other in their action on the common path. Expressed teleologically, the common path, although economically subservient for various purposes, is yet used only for one purpose at a time.

Thus the reaction initiated by one receptor while in progress excludes in various directions the reactions of other receptors. In this way the motor paths at any moment accord in a united pattern for harmonious synergy, cooperating for one effect. In the case of simple antagonistic muscles, and in the instances of simple spinal reflex arcs, the shifts of pattern of the conductive network from occasion

NO. 1819. VOL. 70]

NATURE

to occasion are but of small extent. The co-ordination covers one limb or a pair of limbs. But the same principle extended to the reactions of the great arcs arising in the projicient receptor organs of the head, *e.g.* the eye, that deal with wide tracts of musculature as a whole, involves much further-reaching shift of the conductive pattern. The singleness of action from moment to moment thus assured is a keystone in the construction of the individual whose unity it is the specific office of the nervous system to perfect. Releasing forces acting on the brain from moment to moment shut out from activity whole regions of the nervous system, as they conversely call vast other regions into play. The interference of unlike arcs and the reinforcement of like arcs seem to lie at the very root of the great psychical process of " attention." I will not trench on psychological aspects of the problem.

¹ I have urged that the struggle between dissimilar arcs for mastery over their final common path takes place in the synaptic field at origin of the final neurones. Mutual reinforcement by similar arcs seems also referable to the same synaptic field. As to the nature of the physiological processes involved, little, it appears to me, can be said. The final common path seems an instrument more or less passive in the hands of the various arcs that use it. Thus in the scratch reflex one arc can impress one rhythm on it, another another. And in "fatigue" Fc reveals, though it does not share, the failure of force of the tired arc playing on it. In regard to the reciprocal innervation of antagonistic muscles W. MacDougall has offered a suggestion of great interest, for which he obtains support from various sensual reactions. He suggests that the neurones of an antagonistic pair are so coupled that when one becomes active it drains energy from its fellow. This takes cognisance of the significant fact that central inhibition seems always accompanied by heightened activity at some related spot. Yet at certain times both the antagonists can show high contemporaneous activity (strychnia, some forms of "willed" action). I think, rather, that in some way the terminal of that arc which for the moment dominates the final common path, disconnects that path from all terminals dissimilar from itself.

Whatever be the nature of the physiological process in the conflict between the competing reflexes, the issue of that conflict—namely, the determination of which competing arc shall for the time being reign over the final common path —is largely conditioned by three factors. One of these is the relative intensity of the stimulation of the rival reflexes. An arc strongly stimulated is *caeteris paribus* more likely to capture the common path than one which is excited feebly. In the spinal dog, retraction equally induced in both legs mutually excludes the crossed extension of either side, but if unequally induced allows the crossed extension of the stronger reflex to exclude the weaker reflex altogether. The common path is probably never out of the grasp of some one or other reflex. Thus, in the spinal dog even, with its limb apparently at rest, this is true. The final common path of the extensor of the knee lies, then, in the hands of a tonic reflex arising in the muscle itself. Given a strong skin stimulus, and it passes under the mastery of the reflex arising in the stimulated skin; but when that is over, the tonus arc immediately repossesses it, and for a short time, as shown by the knee-jerk, more strongly than before.

A second main determinant for the issue of the conflict between the rival reflexes is the functional species of those reflexes. Arcs belonging to species of receptors which, considered as sense-organs, provoke strongly affective sensation -e.g. pain, sexual feeling &c.—win the final common path with remarkable facility. Such reflexes override and set aside with peculiar potency reflexes belonging to touch organs, muscular sense-organs, &c. As the sensations evoked by these arcs, e.g. pains, exclude and dominate concurrent sensations in consciousness, so do the reflexes of these arcs prevail in the competition for possession of the common paths. They seem capable of pre-eminent intensity of action.

A third main factor deciding the conflict between the competing reflexes is "fatigue." An arc under long continuous stimulation of its receptor tends, even when it holds the common path, to retain its hold less well. Other arcs can then more readily dispossess it. A stimulus to a fresh arc has, in virtue of its mere freshness, a better chance of

NO. 1819, VOL. 70]

[SEPTEMBER 8, 1904

capturing the common path. The common path does not tire. In the scratch reflex under stimulation of sa when the motor discharge becomes slow and irregular from fatigue, it is still perfect for s β , or L, &c. (Fig. I B). This waning of a reflex under long-maintained excitation is one of the many phenomena that pass in physiology under the name "fatigue." Its place of incidence lies at the synapse. It seems a process elaborated and preserved in the selective evolution of the neural machinery. It prevents long continuous possession of a common path by any one reflex of considerable intensity. It favours the receptors taking turn about. It helps to ensure serial variety of reaction. The organism, to be successful in a million-sided environment, must in its reactions be many-sided. Were it not for such so-called "fatigue," an organism might, in regard to its receptivity, develop an eye, or an ear, or a mouth, or a hand or leg, but it would hardly develop the marvellous congeries of all those various sense-organs which it actually does.

of all those various sense-organs which it actually does. But while talking of fatigue in general I forget the fatigue in particular of listeners. The principle I have tried to outline to you has many and wide applications; it seems fruitful for problems of Pathology and Psychology, as well as for those of Physiology. But I keep you too long. Let me sum up. The reflex arcs (of the synaptic system) converge in their course so as to impinge upon links possessed by whole varied groups in common-common paths. This arrangement culminates in the convergence of many separately arising arcs upon the efferent-root neurone. This neurone thus forms a final common path for many different reflex arcs and acts. It is responsive in various rhythm and intensity, and is relatively unfatigable. Of the different arcs which use it in common, each can do so exclusively in due succession, but *different* arcs cannot use it simultaneously. There is, therefore, interference between the actions of the arcs possessing the common path, some reflexes excluding others and producing inhibitory phenomena, some reflexes reinforcing others and producing phenomena of " bahnung." Intensity of stimulation, species of reflex, fatigue, and freshness, all these are physiological factors influencing this interaction of the arcs—and under pathological conditions there are many others, e.g. "shock," toxins, &c. Hence follows successive interchange of the arcs that dominate one and the same final common path. We commonly hear a muscle-or other effector organ-spoken of as innervated by a certain nerve; it would be more correct as well as more luminous to speak of it as innervated by certain receptors; thus, the hip flexor, now by this piece of skin, now by that, by its own foot, by the opposite fore-foot, by the labyrinth, by its own muscle-spindles, by the eye, by the "motor" cortex, &c. This temporal variability, wanting to the nerve-net system of medusoid and lower visceral life, in the synaptic system provides the organism with a mechanism for higher integration. It fits that system to synthesise from a mere collection of tissues and organs an individual animal. The animal mechanism is thus given solidarity by this principle which for each effector organ allows and regulates interchange of the arcs playing upon it, a principle which I would briefly term that of "the interaction of reflexes about their common path."

SECTION K.

BOTANY.

OPENING ADDRESS BY FRANCIS DARWIN, F.R.S., FELLOW OF CHRIST'S COLLEGE, PRESIDENT OF THE SECTION.

On the Perception of the Force of Gravity by Plants.

WHEN I had the honour of addressing this Association at Cardiff as President of the mother-section from which ours has sprung by fission, I spoke of the mechanism of the curvatures commonly known as tropisms. To-day I propose to summarise the evidence—still far from complete which may help us to form a conception of the mechanism of the stimulus which calls forth one of these movements namely, geotropism. I have said that the evidence is incomplete, and perhaps I owe you an apology for devoting the time of this Section to an unsolved problem. But the making of theories is the romance of research; and I may say, in the words of Diana of the Crossways, who indeed spoke of romance, "The young who avoid that region escape the title of fool at the cost of a celestial crown." I am prepared for the risk in the hope that in not avoiding the region of hypothesis I shall at least be able to interest my hearers. The modern idea of the behaviour of plants to their

environment has been the growth of the last twenty-five years, though, as Pfeffer has shown, it was clearly stated in 1824 by Dutrochet, who conceived the movements of plants to be "spontaneous"—*i.e.*, to be executed at the suggestion of changes in the environment, not as the direct and necessary result of such changes. I have been in the habit of expressing the same thought in other words, using the idea of a guide or signal, by the interpretation of which plants are able to make their way successfully through the difficulties of their surroundings. In the existence of the force of gravity we have one of the most striking features of the environment, and in the sensitiveness to gravity which exists in plants we have one of the most widespread cases of a plant reading a signal and directing its growth in relation to its perception. I use the word perception not of course to imply consciousness, but as a convenient form of expression for a form of irritability. It is as though the plant discovered from its sensitiveness to gravity the line of the earth's radius, and then chose a line of growth bearing a certain relation to the vertical line so discovered, either parallel to it or across it at various angles. This, the reaction or reply to the stimulus, is, in my judgment, an adaptive act forced on the species by the struggle for life. This point of view, which, as I regret to think, is not very We are not concerned fashionable, need not trouble us. with why the plant grows up into the air or down into the ground ; we are only concerned with the question of how the plant perceives the existence of gravitation. Or, in other words, taking the reaction for granted, what is the nature of the stimulus? If a plant is beaten down by wind or by other causes into a horizontal position, what stimulative change is wrought in the body of the plant by this new posture?

It is conceivable in the case of a stem supported by one end and projecting freely in the air that the unaccustomed state of strain might act as a signal. The tissues on one side (the upper) are stretched, and they are compressed below : this might guide the plant ; it might, in fact, have evolved the habit of rapid growth in the compressed side. This is only given as an illustration, for we know that the stimulus does not arise in this way, since such a plant, supported throughout its length, and, therefore, suffering no strain, is geotropically stimulated. The illustration is so far valuable, as it postulates a stimulus produced by weight, and we know from Knight's centrifugal experiment that weight is the governing factor in the conditions. Since we cannot believe that the stimulus arises from the strain as affecting the geotropic organ as a whole, we must seek for weight-effects in the individual cells of which the plant is built. We must, in fact, seek for weight-effects on the ectoplasm 1 of those cells which are sensitive to the stimulus of gravity.

If we imagine a plant consisting of a single apogeotropic cell we shall see that the hydrostatic pressure of the cellcontents might serve as a signal.

As long as the cell is vertical the hydrostatic pressure of the cell-sap upon the ectoplasm at C (Fig. 1) is equal to that at D. But the pressure on the basal wall, B, differs from that at A (the apical wall) by the weight of the column AB. If the plant be forced into the horizontal, the pressure at A and B becomes the same, while the pressure at C no longer equals that at D, but differs by the weight of the column CD. Here undoubtedly is a possible means by which the plant could perceive that it was no longer vertical, and would have the means of distinguishing up from down. So that if it were an apogeotropic plant it would need to develop the instinct of relatively accelerated growth on the side D, on which the pressure is greatest.

What is here roughly sketched is the groundwork of the theory of graviperception² suggested by Pfeffer³ and sup-ported by Czapek,⁴ which I shall speak of as the radial pressure theory, and to which I shall return later.

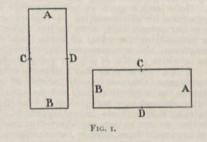
¹ See Noll's ingenious reasoning by which he makes it clear that the stationary ectoplasm, not the flowing endoplasm, is the seat of stimulation. Noll (88).

Non (38). ² I propose this term in place of *geoaesthesia*, which does not lend itself to the formation of adjectives, or the hybrid word *geoperception*. By not using the form "geo" we avoid any necessary connection with geotropism, and may thus use terms compounded of *gravi* for phenomena other than those of curvature. ³ Pfeffer (81). 4 Czapek (98), (or).

NO. 1819, VOL. 70]

It is obvious that there is another consideration to be taken into account, namely, that cells do not contain cellsap only, but various bodies-nucleus, chloroplasts, crystals, c.—and that these bodies, differing in specific gravity from the cell-sap, will exert pressure on the physically lower or physically higher cell-walls according as they are heavier or lighter than the cell-sap. Here we have the possibility of a sense-organ for verticality. As long as the stem is vertical and the apex upwards the heavy bodies rest on the basal wall, and the plant is not stimulated to curvature; but if placed horizontally, so that the heavy bodies rest on the lateral cell-walls, which are now horizontal, the plant is stimulated to curve. This is known as the statolith theory.

It seems to me quite certain that the stimulus must originate either in the weight of solid particles or in the weight of the fluid in the cells, or by both these means together. And for this reason. Take the statolith theory weight of the huid in the cens, of by both theory together. And for this reason. Take the statolith theory first. There undoubtedly are heavy bodies in cells; for instance, certain loose, movable starch-grains. Now, either these starch-grains are specialised to serve the purpose of the purp of graviperception or they are not. If they are so specialised, *cadit quaestio*; if they are not, there still remains this interesting point of view : the starch-grains fall to the lower end of the cells in which they occur; therefore, shortly before every geotropic curvature which has taken place since movable starch-grains came into existence, there has been a striking change in the position of these heavy cell-contents. Now, if we think of the evolution of geotropism as an adaptive manner of growth we must conceive plants growing vertically upwards and succeeding in life, others not so behaving, and consequently failing.



There will be a severe struggle tending to pick out those plants which associated certain curvatures with certain preceding changes, and therefore it seems to me that, if movable starch-grains were originally in no way specialised as part of the machinery of graviperception, they would necessarily become an integral part of that machinery, since the act of geotropism would become adherent to or associated with the falling of the starch-grains.

This argument must in fairness be applied to any other physical conditions which constantly precede geotropic curvature; it is therefore not an argument in favour of the statolith theory alone, but equally for the pressure theory, and cannot help us to decide between the two points of view.

Are there any general considerations which can help us to decide for or against the statolith theory? I think there are-namely, (1) analogy with the graviperceptive organs of animals; (2) the specialisation and distribution of the

falling bodies in plants. (1) Berthold¹ (to whom the credit is due² of having first suggested that Dehnecke's falling starch-grains might function as originators of geotropic reaction) is perhaps somewhat bold in saying that "the primary effect of gravity" as regards stimulation must depend on the passive sinking of the heavier parts. Noll, too,⁵ says that Knight's experiment depends on weight, and not the weight of complete parts of the plant-body, but of weight within the irritable structure. I cannot see that these downright statements are justified on direct evidence, and I accordingly lay some stress on the support of zoological evidence. It

¹ "Protoplasmamechanik," 1886, p. 73. I was directed to this passage by Pfeffer's discussion ("Pflanzenphysiologie," ed. 2, ii., p. 641).
² Berthold's remarks seem not to have received much notice, and it was not till the publication of Noll's "Heterogene Induction," 1892, that a form of the statolith theory was at all widely recognised as a possible explanation.
³ "Heterogene Induction," p. 41.

has been conclusively proved by Kreidl's 1 beautiful experiment that in the Crustacean Palæmon the sense of verticality depends on the pressure of heavy bodies on the inside of cavities now known as statocysts, and formerly believed to be organs of hearing. The point of the experiment is that when the normal particles are replaced by fragments of iron the Palæmon reacts towards the attraction of a magnet precisely as it formerly reached towards gravity.

It is unfortunate that Noll's arguments in favour of the existence of a similar mechanism in plants were not at once followed by the demonstration of those easily visible falling bodies, which, in imitation more flattering than accurate, are called *statoliths*, after the bodies in the statocysts of animals. Personally I was convinced by Kreidl, as quoted by Noll, that here was the key to graviperception in plants. But it was not until the simultaneous appearance of Haberlandt's 2 and Nemec's 3 papers that my belief became active, and this, I think, was the case with others. The whole incident is an instance of what my father says somewhere about the difficulty of analysing the act of belief. I find it impossible to help believing in the statolith theory, though I own to not being able to give a good account of the faith that is in me. It is a fair question whether the analogy drawn from animals gives any support to the theory for plants. The study of sense-organs in plants dates, I think, in its modern development, at least, from my father's work on root-tips, and on the light-perceiving apices of certain seedlings. And the work on the subject is all part of the wave of investigation into adaptations which followed the publication of the "Origin of Species." It is very appropriate that one of the two authors to whom we owe the practical working out of the statolith theory should also be one of the greatest living authorities on adaptation in plants. Haberlandt's work on sense-organs,4 especially on the apparatus for the reception of contact stimuli, is applicable to our present case, since he has shown that the organs for intensifying the effect of contact are similar in the two kingdoms. No one supposes that the whisker of a cat and the sensitive papilla of a plant are phylogenetically connected. It is a case of what Ray Lankester called homoplastic resemblance. Necessity is the mother of invention, but invention is not infinitely varied, and the same need has led to similar apparatus in beings which have little more in common than that both are living organisms.

But, whether we are or are not affected in our belief by the general argument from analogy, we cannot neglect the important fact that Kreidl proves the possibility of gravisensitiveness depending on the possession of statoliths. We must add to this a very important consideration-namely, that we know from Nemec's work $^{\delta}$ that an alteration in the position of the statoliths does stimulate the statocyte.6 Such, at least, is, to my mind, the only conclusion to be drawn from the remarkable accumulation of protoplasm which occurs, for instance, on the basal wall of a normally vertical cell when that wall is cleared of statoliths by temporary horizontality. The fact that a visible disturbance in the plasmic contents of the statocyte follows the disturbance of the starch-grains seems to me a valuable contribution to the evidence.

There is one other set of facts of sufficiently general interest to find a place in this section. I mean Haberlandt's result,7 also independently arrived at by myself, that when a plant is placed horizontally and rapidly shaken up and down in a vertical plane the gravistimulus is increased. This is readily comprehensible on the statolith theory, since we can imagine the starch-grains would give a greater stimulus if made to vibrate on one of the lateral walls, or if forced into the protoplasm, as Haberlandt supposes. I do not see that the difference in the pressure of the cell-sap on the upper and lower walls (*i.e.*, the lateral walls morphologically considered) would be increased. It would, I imagine, be rendered uneven; but the average difference would remain the same. But in the case of the starchgrains an obvious new feature is introduced by exchanging a stationary condition for one of movement. And though I speak with hesitation on such a point, I am inclined to see in Haberlandt's and my own experiments a means of ² Haberlandt (00). ⁵ Němec (01, p. 153).

³ Němec (co).

Haberlandt (61).
 Id est, the cells containing statoliths.
 Haberlandt (o3) and F. Darwin (o3).

NO. 1819, VOL. 70

distinguishing between the pressure and statolith theories. however, considers that the shaking method is not Noll.* essentially different from that of Knight's experiment, and adds that the result might have been foreseen.

Distribution.

As far as I know, the development of statoplasts² has not been made out. Are they at first like ordinary immovable amyloplasts; and, if so, by what precise process do they become movable? Where the two forms of starch are seen in close juxtaposition the difference between them is striking, and it is hardly possible to doubt that these differently situated bodies have different functions. In a seedling *Phalaris canariensis* the apical part has only fall-ing starch-grains, while lower down both forms occur. It suggests a corresponding distribution of graviperception; and, as a fact, the seedling is gravisensitive throughout, but is especially so at the apex. If this is not the meaning of the statoplasts we must find some other. For instance, are the loose starch-grains connected in an unknown way with heliotropic sensitiveness, which often has the same distribution as that of graviperception? Or is the loose-ness of starch connected in some way with food storage? Is it to allow of starch being closely packed in part of the cell, leaving the rest of the space free?

Again, the most striking general fact about the distribution of falling starch is its presence in the endodermis.³ If we believe that the endodermis is essentially a tissue of gravisensitive cells we can understand the striking fact that it contains loose starch only as long as the stem is capable of growth curvature.⁴ Otherwise the theories of the func-tion of the endoderm, which have never been very satisfactory, have the additional burthen of explaining this lastnamed fact.

According to Haberlandt (oo), some monocotyledons the leaves of which contain no starch have falling grains in the endodermis. Němec (01, p. 24) quotes from Sachs the case of Allium cepa, where statoplasts occur in the root-cap, the endoderm, and punctum of the seedling, and not else where. Then we have occurrence of starch in the pulvinus of grasses and not in the rest of the haulm. Viscum is not geotropic, and has no statoplasts. In the holdfast roots of Hedera and Marcgravia there is no starch, and in Hoya, Pothos, and Ficus the starch is not movable, and these roots are not geotropic.5

Jost (02) brought forward, as a serious objection to the statolith theory, the fact that tertiary roots possess stato-liths, but are not sensitive to gravitation. This objection has been overcome by the discovery 6 that when the primary root is cut off and a secondary assumes its place and manner of growth, the tertiaries springing from it are diageotropic, I have shown ⁷ that the cotyledon of Setaria and Sorghum

is the seat of gravi-perception, and it is there that the stato-plasts are found.⁸ Wiesner (o2) was unable to find statoliths in the perianth-segments of Clivia nobilis, which are geotropic, nor in those of Clivia miniata, which are not geotropic. Here would seem to be a serious objection to the Statolith theory, but Nemec (04, p. 58), on repeating Wiesner's observations, finds, on the contrary, a confirm-ation of his own views. For movable starch-grains occur in the perianth of C. nobilis, but not in those of C. miniata. In the case of roots the distribution of the statoplasts is especially worthy of note. Physiologists have gradually come to believe that my father 9 was right in his view that

¹ Noll (03, p. 131).
² I would suggest the word statoplast in place of the cumbersome expression merable startoplast.
³ See Haberlandt (03) for a description of certain special cases of statocytetissue, apparently replacing the endodermis.
⁴ According to Haberlandt (03, p. 451), it is easy to be deceived in assertion outgrown stems of some plants which possess it when young. Tondera (03) asserts that in certain Cucurbits the falling starch is only present in the older parts no longer capable of geotropism. But Miss Pertz, who has examined most of the species investigated by Tondera, finds statoplasts in the young parts where he failed to find these. Tondera, finds statoplasts in the young parts where he failed to find these. Tondera makes some interesting remarks on the distribution of starch in the Cucurbits harmonising with Heine's storehouse theory. It is obviously difficult in the case of the endoderm to distinguish between starch serving as a reserve and starch serving as part of the-mechanism of perception. I see no reason why the second function should not be evolved from the first.
⁹ Haberlandt (03, p. 461). ⁶ Darwin and Pertz (04). ⁷ F. Darwin (09).
⁸ According to Nëmec they occur to some extent in the hypocoryl of Panicum.

Kreidl (93). Haberlandt (01).

the organ of graviperception is in the tip of the root; and it is there-generally in the root-cap-and there only, that statoplasts are found. But these facts do not entirely harmonise with the statolith theory, as I shall show later on in the section devoted to experimental evidence. Here I will only add that the group of statocytes in the root are strongly suggestive of some special function, and those who deny that they form an organ of graviperception must find some other use for them; and this will be no easy task. I must not omit to mention the ingenious experiments of Piccard (04), which prove (if they prove anything) that the root-tip is not the seat of the graviperception, but that this quality is found in even greater perfection in the growing region of the root. But until the whole of the other experi-mental evidence is proved to be illusory, I must suspend judgment on Piccard's results and treat the question provisionally from our previous standpoint.

The existence of statoliths in regions which have ceased to be capable of ordinary geotropic curvature is at first sight a difficulty. Thus Miss Pertz has found in the pith of the watercress (Nasturtium officinale) the most perfect statoplasts, and this in winter, when the capacity for geotropic curvature was probably absent. Again, she has found movable starch in the xylem elements and in the cortex of a number of trees. In this case we must remember that, according to Meischke (99), Jost (01), and Baranetzky (01), woody branches of several years' growth are capable of geotropic curvature. If so, graviperceptive organs must exist. We must remember, too, that in the regeneration of cuttings, Vöchting (78) has shown that gravitation has an influence in certain cases; such cuttings must therefore have organs of graviperception. Or, if this is not granted as necessary, it seems to me conceivable that falling starchgrains, though made use of, and in a certain sense specialised, for graviperception, should nevertheless exist and serve other purposes in the economy of the plant. But this question needs further detailed work.

Lastly, as part of the general question of distribution, it must be clearly pointed out that in a large number of plants, such as Algæ and Fungi, no statoliths are known to exist, though their complete absence has not been proved.1 Here we must either believe in Noll's minute and hitherto unseen statoliths or in a different mechanism, such as hydrostatic pressure. There is no more impossibility in this state of things than in the presence of statoliths in Palæmon and their absence in higher animals. And I am glad to note that both Pfeffer and Czapek are not disinclined to believe in the possibility of various forms of graviperception.

Experimental Evidence.

A flaw runs through a great part of the experimental evidence, which may be illustrated by an experience of my I found² that seedlings of Setaria and Sorghum own. could be nearly deprived of statoplasts by means of a high temperature, and, further, that such destarched plants were markedly less geotropic than normal specimens. Here seemed a proof of the theory; unfortunately, however, it turned out that the plants in question were also rendered less heliotropic. These facts make it impossible to allow Němec's gypsum experiment to be convincing. He caused a loss of starch by enclosing roots in plaster of Paris, and found that they had in great part lost their geotropic power. But he did not discover whether this loss depended on disappearance of part of the sense-organ or on general loss of curving power, though he has since (o2) made the interesting observation that roots so treated are capable of hydrotropism. Again, Nemec found in resting seeds of Vicia Faba that the statoliths are undeveloped, and that they appear synchronously with the power of geotroping. Would not a similar thing be true of the apheliotropism of Sinapis roots—i.e., might it not be found that they were not heliotropic until the starch appeared?

The same objection must be brought against Haberlandt's otherwise convincing observation 3 that Linum growing out

State Wise Christen geoscher Bot. Central., B. xvii. 1994, p. 593, where he describes the cases and the occurrence of statoliths in the mosses and liverworts. Giesenhagen (or) has described heavy bodies at the tips of the rbizoids of Chara which fall to the physically lower side.
 F. Darwin (o3).
 Haberlandt (o3). It seems, however, that the starchless plants had some heliotropic capacity.

of doors in late autumn or winter is both devoid of statoplasts and incapable of geotropism, and that the power of curvature returns on bringing the plants indoors, when the starch reappears. The full value of these experiments cannot be made clear without going into more detail than is here admissible. They are particularly interesting because, as Haberlandt remarks, so far as they prove the truth of the statolith theory, they also disprove the pressure theory. This may also be said of other experiments mentioned in the present section.

We must, I think, object on similar grounds to Němec's observations, suggestive though they are, on the absence of geotropism in certain individual leaves and roots which, through unknown causes, had no statoliths.¹ The same must be said of the above-mentioned experi-

ments of Haberlandt, in which geotropism is increased by rapid shaking in a vertical plane. I attempted 2 to avoid this fault in the similar experiments with a tuning-fork made independently, which showed that the effect of vibration in increasing reaction is far greater in the case of geotropism than in heliotropism.

Haberlandt (oo) made the interesting observation that plants deprived of their endodermis by means of an operation lose the capacity of geotropism. Here, again, we ought to know how the operation affects sensitiveness other than geotropic; and, as Haberlandt grants, it may perhaps be said that the operation is too serious to allow of the foundation on it of a very convincing argument.

The question how far the statolith theory is applicable to the root is a difficult one. It involves the old and apparently insoluble difficulty of distinguishing between the removal of the tip of the root, considered as a perceptive organ, and the effect of the shock of the operation. The question is, moreover, complicated by contradictory evidence. Accord-ing to Czapek, cutting off a small part of the root-tip, an operation which does not remove the whole of the statoliths, interferes with geotropism in the same way as does actual amoutation.3

Nëmec, on the other hand, finds evidence for the operation depending on the removal of the sense-organ; for accordthe appearance of general symptoms of recovery, such as cell division and the growth of a callus, but only with the actual reappearance of statocytes.

Němec's most recent experiments⁴ are confirmatory of this result. He finds that Lupin roots, from which 1 mm., 1 mm., and $1\frac{1}{2}$ mm. respectively are cut off, behave differently. The $\frac{1}{2}$ mm. lot were clearly geotropic in seven hours, while no curvature occurred in the others. After a further interval of thirteen hours the 1 mm. lot had curved. Microscopic examination showed that statoplasts had appeared in these roots, but not in the $1\frac{1}{2}$ mm. lot, which showed no geotropism. It is particularly interesting that according to Němec the statoplasts appeared in a new growth which was visible as a slight convexity of the cut surface.5

An experiment by Nemec with the roots of V. Faba must also be mentioned. One millimetre was cut from the tips of each of a number of roots, and they were all placed horizontally. They were examined after fifteen hours, when considerable variety in the result of the operation was evident; some of the roots had bent geotropically, while others were still horizontal. On cutting sections it was found that the geotropic roots had statoplasts, the horizontal ones none. It may of course be said that the result depends on the effect of shock lasting longer in some individual roots, since, as Czapek has well said, the only proof of the disappearance of shock effect is the act of curving. But since the operation was approximately the same in all the roots, it is hard to believe in such a malicious coincidence as that the shock was smaller in all those roots which produced statoplasts. But it may be said that shock prevented both geotropism and statoplast-formation in certain roots.

Němec (01).
 F. Darwin (03).
 Czapek (02, p. 118).
 Němec (04, pp. 46, 53).
 This agrees, as Němec says, with Wachtels (99 resu who found geotropism returning before the whole tip was regenerated.

NO. 1819, VOL. 70]

Czapek (o2) guotes the experiment of Brunchorst, who found that a circular cut round the tip, not deep enough to free the terminal part, has the same effect as amputation. On the other hand, Nemec¹ states that geotropism persists, if the root-tip is cut half through by two opposite incisions in different planes, so that the whole of the tissues are divided, and yet the tip is not amputated. Thus four out of five bean-roots treated in this way showed distinct geotropism in 51 hours. This seems to me a striking result, as showing that the shock of the operation is not exclusively the decisive element. Nemec has, moreover, shown that if geotropic curvature has begun on a normal root, a wound interferes with the amount of after-effect, and that the precise nature of the wound is not decisive, and this, as far as it goes, confirms the assumption that two half-cuts would

produce as much shock as actual amputation. Czapek² finds that splitting a bean-root longitudinally has the same effect as decapitation. This would mean that decapitation produces its results by shock only, since in a split root there is no removal of the tip. I think I was the first to make use of the splitting of roots in this connection. I wished to show³ the incorrectness of Wiesner's view viz., that amputation prevents geotropism by checking growth. In my experiments the split roots were greatly growth. In my experiments the spin roots were greatly checked in growth, but curved geotropically, behaving in this respect quite differently from amputated specimens. Another striking bit of evidence on Czapek's side of the question⁴ is the fact that Lupin roots from which " $\frac{1}{2}$ mm.

of the tip has been removed, and which, therefore, contain no statoliths," show the remarkable homogentisin reaction which he has convincingly proved to be a symptom of gravi-perception. Czapek adds that the same is true of roots from which 1 mm. has been removed. It seems to me that Němec's reply to this s is of value. He finds that the Němec's reply to this 5 is of value. He finds that the root-cap in Lupin is variable in length, but always longer than $\frac{1}{2}$ mm.; therefore, in the roots from which $\frac{1}{2}$ mm. only was removed there should have been some statocyte tissue remaining. Even after the removal of 1 mm. the root can, according to Nemec, rapidly form stato-cytes, since the section is in the neighbourhood of the calyptrogen.⁶

Nemec suggests it to be conceivable that differences of pressure in Czapek's sense may give rise to the homo-gentisin reaction, while the true act of graviperception is confined to the statoplasts. This is no doubt possible, but I confess that, if the homogentisin reaction can occur in I contess that, if the homogentish reaction can occur in root-tips which have no statoliths I should consider it a strong argument in favour of the view that pressure-difference in Czapek's sense supplies the machinery of perception in roots. Czapek also claims that his experi-ments with bent-glass tubes (Czapek, 95) prove the gravi-perceptive region of the root not to be confined to the region of statoplasts, since if the root-cap alone is in the vertical branch of the tube, geotropic curvature is not excluded. Němec (o4) has attempted a rejoinder to this objection; with what success readers must judge for themselves.

It will be seen that, in my opinion, the balance of evidence is not fatal to the statolith theory. Czapek, who treats the question in a broad and liberal spirit, is by no means inclined to deny that statoliths have a share in graviperception; all he claims to prove is that the statoplasts do not supply the whole of the mechanism. It is not easy for an upholder of the theory to allow this much in the present stage of the controversy. The best way of testing the theory is by comparing the distribution of geotropism with that of statoliths; and if we are to allow, in all cases which are opposed to the statolith theory, that the stimulus depends on pressure differences in Czapek's sense, we deprive ourselves of the best means of proving the truth or falsehood Those who uphold the theory must have the of our theory. courage of their opinions and finally trust to the facts of distribution. But further knowledge is necessary before such a judgment can fairly be made.

 Němec (01, p. 19).
 ² Czapek, (98, p. 202) and (02, p. 118).
 ³ F. Darwin (82).
 ⁴ Czapek (02, p. 468).
 ⁵ Němec (04, p. 53).
 ⁶ He adds that the calyptrogenmay in this way have an indirect importance, and Firtsch's belief that this tissue was the essential seat of graviperception may be accounted for.

NO. 1819, VOL. 70]

Centrifugal Force.

Jost 1 objects that plants on a centrifugal machine do not behave as the theory would lead us to expect. Thus he found that certain roots and seedlings showed geotropic curvature, although the statoplasts were scattered through the cell, not spread out on the cell-walls furthest from the axis of rotation. Miss Pertz² and I have repeated some of Jost's experiments, and have come to an opposite conclusion. We find that Setaria does not curve with a centrifugal force of less than 0.02 g., and this is about the limit for visible displacement of the starch-grains. As the centrifugal force increases up to 0.04 g, we get slight amounts of curvature and slight amounts of starch displacement. The two phenomena cannot be accurately compared, but so much is clear: that the result of Knight's experiment is not destructive of the statolith theory, but, on the contrary, is roughly in harmony with it.

The result of an intermittent stimulus may seem to some a difficulty. Jost ^a produced geotropic curvature by placing seedlings in the horizontal and vertical positions for alternate periods of $3\frac{1}{2}$ minutes. With alternate periods of 50'' horizontal and 2' 30'' vertical he sometimes failed to get a geotropic curve, and exposures if less than 50'' always failed. It is commonly said that 15-25 minutes are needed for the starch to fall on to horizontal cell-walls, and it may seem, therefore, that in these experiments neither 31 minutes nor, a fortiori, 50" could produce a change of position in the statoliths, and that therefore the experiment is destructive to the theory. But this would be a wrong conclusion, for, according to my experience, the falling time of starch is often less than 15 minutes; and even if this were not so there would be no difficulty in understanding the above experiments, for, as Jost allows (loc. cit.), and as Némec (o2) has also pointed out, the statoplasts may stimulate the cell without the occurrence of any visible displacement; for if the statoplasts do not fall over and spread out on the horizontal walls there must be a column or heap of starchgrains, the height of which equals the width of the cell, resting on the lateral wall of the cell instead of, as in the normal position, a shallower layer pressing on the basal wall. Here we have plain conditions of differentiation between the vertical and horizontal positions.

The same considerations apply to the whole question of what is known as the geotropic presentation time 4-i.e., the minimal period of horizontality needed to induce a geotropic curvature. It has been said that the presentation time corresponds with the time needed for the statoliths to fall on to the horizontal walls of the sensitive cells. It seems to me that we hardly have knowledge enough to be certain of this coincidence, and since, as above pointed out, the statoliths may begin to stimulate before they are visibly displaced, the question is not one of much interest or deserving of special inquiry.

Theoretical.

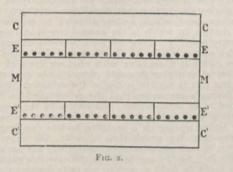
Elfving's s well-known experiment with grass haulms shows that (in this instance) the action of the klinostat depends, not on the prevention of all graviperception, but on the equal distribution of stimulus.⁶ But other plants react differently—that is to say, they do not exhibit increased rectilinear growth on the klinostat. This can best be accounted for, as Noll⁷ suggests, by the supposition that the equally distributed stimulus tends to produce a simultaneous increase and decrease of growth-rate on opposite sides of the rotating plant.⁸ We, therefore, get in an indirect way evidence in favour of what has not been directly proved namely, that in geotropic curvature the diminution of growth

¹ Jost (o2).
² Darwin and Pertz (o4). By an oversight we omitted to give a reference to Némec's (o2, p. 347) interesting reply to Jost's criticism.
³ Jost (o2), p. 175. See also Czapek (o8), p. 206; and Noll (o0), p. 462.
⁴ Czapek (o8), p. 183.
⁵ Elfving (84) proved that the pulvini of grass haulms increase in length when kept in slow rotation on a klinostat.
⁶ My experiments on the germination of Cucurbita demonstrate the same point (Darwin and Acton, 94). Czapek (o2, p. 469) shows that the homogentism reaction occurs on the klinostat.
⁷ Noll (92, p. 33).
⁸ We have shown (Darwin and Pertz, o4) that in *Setaria* the statoliths undergo changes of position on the klinostat, indicating a succession of stimuli. See Heine (85), who briefly describes similar changes.

on the concave side is not the result of compression produced by increased growth on the convex side, but rather an independent reaction. It is necessary, therefore, to inquire what theoretical conclusions may be fairly made as to the stimulation correlated with such a mechanism of curvature. Noll¹ uses the term "Reizfeld," or "stimu-lation-area," to express the regions in which graviperception occurs. The distribution of these areas is expressed in diagrams which serve as shorthand methods of recording the geotropic reactions of various organs. All such ways of clarifying and expressing our ideas of the laws of perception are useful. I must confess that I do not find Noll's terminology easy to use, and I prefer to express the same ideas in terms of the distribution of the pressure of statoliths on the different parts of the ectoplasm of the gravisensitive cells.

Imagine an apogeotropic shoot placed in the horizontal position as shown in longitudinal radial section in Fig. 2, where C and C' are the cortical tissues and the seat of motile power; E and E' the endodermis, the supposed region of graviperception; M, the central tissues, which do not concern us.

The fact that the statoliths now rest on the horizontal (tangential) walls differentiates the horizontal from the vertical position of stable equilibrium. But what circumstance is there that can be conceived to originate curvature in one direction more than another? It can only be that in the endodermis E on the physically upper side the stato-liths rest on the inner tangential wall, whereas in E' they



rest on the outer wall. This view agrees with Noll's hypothesis of the arrangement of stimulation-areas. There is no difficulty in believing that the inner and outer tangential walls have different individualities : Vöchting's work ^a on transplantation seems to indicate that this is the case. And if this analogy with formative polarity is not allowable, we must still insist that the presumption is in favour of E and E' in Fig. 2 being in different conditions, since we have certainly no right to assume that the outer and inner walls are identical in what we have called their individuality.

It is not here necessary to go into the question whether the radial walls of the endodermis are or are not sensitive, since the problem of geotropism in its broad outlines is not concerned with it.3

The Position of Maximum Stimulation.

This problem involves the question whether an orthotropic organ in the vertical position is or is not freed from stimulus. We will first take the question as to the existence of a stimulus in the normal (i.e., not the inverted) position. One of Pfeffer's ⁴ arguments for the existence of a stimulus is as follows. A root having been allowed to curve from the horizontal to the vertical position is placed on a klinostat, and after a time the curve disappears. It is therefore assumed that there existed a geotropic stimulus keeping the inoperative by the klinostat, when the rectipetality of the root could have free play. But it is not a necessary con-clusion that while the root is strictly vertical any stimulus is acting. If from some internal cause the root leaves the vertical, the ordinary geotropic curvature depending on the

Noll (92, p. 19).
 ² Vöchting (92, p. 151).
 ³ See the discussion in Haberlandt (03, p. 467).
 ⁴ Pfeffer (93, p. 19). I am only concerned with this special point, not with Pfeffer's general argument.

stimulation of the tangential walls will come into action and bring the root back to the vertical. To translate into the language of the statolith theory, it is not necessary to assume that the lower walls of the graviperceptive cells are sensitive to the pressure of the statoliths—the sensitiveness of the tangential walls will suffice. The experiment above mentioned does not therefore seem to prove that an orthotropic organ in stable equilibrium is stimulated. But it is quite conceivable that a stimulus might be originated by the loss of pressure on the lower wall, for this would be a wellmarked change in the internal condition of the cell, and therefore might become associated with a reflex. Thus, when an organ is placed horizontal the stimulus from the pressure of statoliths on the lateral walls (now horizontal) may be combined with, or in some way influenced by, the loss of pressure on the terminal wall of the cell which was formerly horizontal. But if the absence of pressure on a cell-wall acts in this way are we not bound to consider the pressure (when present) as a stimulus? I think we are, and therefore, though I do not think that the particular experiment referred to supplies the necessary evidence. I hold the lower wall of an orthotropic cell to be sensitive to the stimulus of statoliths, though such stimulus cannot be of a directive nature.

Since an organ when accurately inverted 1 and prevented from circumnutating receives no impulse to curve, it is assumed that the normally upper cell-wall (which is now below) is not stimulated. According to the statolith theory it is inconceivable that the organ should curve, since uniform pressure on the horizontal terminal wall cannot determine the direction in which such curve shall begin.

But though no directive stimulus seems to be a possible result of uniform pressure on the end-walls, it does not follow that such pressure has no effect. It seems to me that such a striking change as pressure on a wall which in normal circumstances does not receive pressure may very well modify the result of the normal stimulation of the lateral walls of the cell.

Czapek² has shown that with both stems and roots the gravistimulus is greater when the organ is removed from the normal vertical position by 135° than when it deviates from the normal by 45° . In the case of an apogeotropic shoot the position of the starch in the endoderm is given in Fig. 3. The pressure of the starch on the lateral walls is the same in the two cases. In i., however, the starch rests partly on the basal wall (B), while in ii. it rests, to the same degree, on the apical wall (A). On the usual assumption that the basal and apical walls are insensitive, there is nothing to differentiate i. from ii. I cannot help suspecting that the pressure on the apical wall does in some way affect the sensitiveness of the tangential walls. If the pressure on the wall (A) was in itself the decisive element we should expect the stimulus to increase as the angle increased -from 135° to nearly 180°-which is not the case. From my point of view we can dimly understand why 135° should be the position of maximum stimulation. It would be the result of a compromise, being a position in which the combined pressure on both lateral and apical walls was as high as possible 3-a mean, in fact, between full pressure on the lateral walls (as in the horizontal position) and full pressure on the apical walls (as in the vertical position).

If some such theory is not adopted we must imagine with Haberlandt that the difference between positions i, and ii, depends on the weight of the statoliths in i. being on the basal half of the lateral wall, and on the apical half in ii. It seems to me that the difference of sensitiveness in the two regions would have to be very great, considering that in the horizontal position, in which the gravistimulus is less than in position ii., the full pressure of a considerable fraction of the total starch acts on the supposed extrasensitive region of the cell-wall.

But when all has been said there remains a difficulty with which I do not know how to deal. It is clear that, accord-ing to either theory, the critical position should be the hori-

 1 In the whole of this discussion the organs are supposed to be supported by the morphological base. 2 Czapek (95, r). As doubt has been expressed as to the actual facts, it is worth while mentioning that Miss Pertz (99) has confirmed his results for the

The fact that at angles above 135° the stimulus remains greater than when the organ is horizontal seems to point to the conclusion that the share of the end wall in graviperception is relatively great.

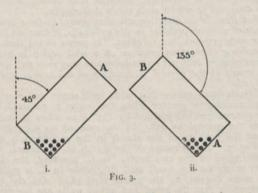
NO. 1819, VOL. 70]

zontal, and that as the organ is moved further and further from the normal (in successive experiments) the geotropic reaction ought to increase decidedly as the horizontal is passed; and this is not the case.

Diageotropism.

The diagram, Fig. 2, will serve to represent a diageotropic organ in stable equilibrium. In spite of the fact that it is at rest in the horizontal position, we must assume that the tangential (horizontal) walls of the endodermis are sensitive to the pressure of the statoplasts. For when the organ is placed obliquely it has the power of returning, by curvature, to the horizontal; and this requires that the plant shall distinguish up from down. If its apex is above the horizon it must curve downwards, i.e., towards that side on which the statoplasts rest on the external walls of the endoderm cells, and vice versa if the apex is below the horizon. But what signal tells the plant that it is not horizontal? This can only be effected by the statoplasts pressing on the basal or apical walls, as in Fig. 3.

The difficulty is increased by the fact that when a diageotropic organ is fixed vertically, the apex being up or down,1 no curvature follows. This, according to the usual idea, would mean that the terminal walls are not sensitive. But the walls must be sensitive in some way, or the plant would not react to the gravistimulus, as it undoubtedly does. The only conclusion I can come to is that the position of the statoliths shown in Fig. 3, in which they rest partly on the terminal wall and partly on the lateral (tangential) wall,



must be capable of giving the combined stimulus,² as above suggested

Personally I do not attach great importance to the details of how the statoliths act on the different walls of the cells, although as part of the history of the inquiry I feel bound to discuss it. The broad fact that the statoliths rest on different parts of the cell-walls when the geotropic organ is placed at different angles with the vertical seems to me The precise manner in which various reactions sufficient. are associated with the position of the statoliths may be confessed to be for the present beyond our knowledge or powers of imagination, and such confession need not weaken the position of our theory.

Finally, I desire to say a word on a subject having but a remote connection with my theme. There is at the present time a tendency to pay an increasing attention to what is known as rectipetality or autotropism—viz., the inherent capacity of rectilinear growth. In my Cardiff Address³ to Section D I showed that rectipetality is really part of the phenomena of circumnutation. We must believe that rectipetality does not merely come into play in those com-paratively crude experimental instances in which a geotropic curvature is flattened out by means of growth on the klinostat. We must believe that it also corrects curvatures which arise from the slight irregularity of normal everyday growth. This will imply that normal growth is built

¹ Czapek (98, p. 243). Noll (92, p. 37) had foreseen on theoretical grounds that this would prove to be the case See also Noll (so, p. 473). ² In Noll's diagram of the stimulation-areas in a diageotropic organ the obliquely placed areas seem to suggest a similarity to what is here given [see Noll (92, p. 29)]. But his stimulation areas in which only a single statolith occurs are not strictly comparable to cells containing numerous statoplasts. ³ F. Darwin (91).

NO. 1819, VOL. 70]

of a series of internal corrections; in other words, of circum-nutation. The point I wish now to emphasise is that the stimuli, be they of geotropic or any other nature, should be conceived as acting not on a stationary but on a moving plant—acting, in fact, on the spontaneous correcting power, whether we call it rectipetality, autotropism, or circum-nutation. It is impossible to say how this consideration might modify our speculations as to the manner of action of the gravistimulus. It is quite conceivable that it might not alter our theoretic views at all, but without more knowledge we cannot be certain. My only point at present is that if we are led into contradictions or confusion by attempts to analyse what goes on in the gravisensitive region according to the statolith theory, such a result must not be held to be fatal to the theory until we know more of the problem.

In conclusion—and to clear our minds of the doubtful speculations in which I have entangled myself—I should like to reiterate my belief in the general, though not the universal, applicability of the statolith theory. I find it impossible to doubt that, in the case of the higher plants, sensitiveness to the pressure of heavy bodies will be found to be by far the most important, if not the exclusive, means by which gravity is perceived. We have seen that the stimulus must depend on weight; and since neither the theory of radial pressure nor Noll's supposition of stimulation by small unknown bodies lends itself to experimental inquiry we are driven, as practical people, to test the views of Haberlandt and Němec.

I base my belief partly on what I have already said, namely, that geotropism, being an adaptive reflex action, must during its development have been correlated, by that mysterious bond which unites stimulus to reaction, with some change, by which in the natural course of events it is uniformly preceded. Now the most obvious change which precedes geotropism is the disturbance of the falling starch-grains. This fact, together with what we know of the distribution of statoplasts, would almost force conviction on me. But this is not the whole of the evidence. We know from Nemec's researches that the protoplasm, in the cells assumed to be sense-organs, is sensitive to the pressure of the statoplasts; and we know from zoological evidence that heavy bodies resting on a sensitive surface can function as a sense-organ for gravitation. Finally, the experimental evidence, though not absolutely convincing, has not revealed any absolute bar to our belief in the statolith theory, and has brought to light a number of facts harmonising with it in a remarkable manner. It seems to me that the theory of Nemec and Haberlandt may fairly hold the field until a better theory of graviperception and a better theory of the function of falling starch-grains are established.

				Literature.
Baranetzky	r, J. (01)		•	Ueber die Ursachen welche die Richtung der Aeste der Baum- und Straucharten bedingen Flora, 89. Bd. 1901 (Ergänz. Bd.), p. 138.
Berthold (8	36) .			Studien über Protoplasmamechanik, 1886, p. 73-
Czapek, F.	(05, 1)			Untersuchungen über Geotropismus. Jahr-
				bücher für wiss. Bot. 27. Bd. 1895, p. 243.
"	(95, 2)	·	•	Ueber die Richtungsursachen der Seitenwirzeln und einiger anderer plagiotroper Pflanzentheile. Sitzb. d. k. Akad. d. Wiss. Wien. 104. Bd.
.,	98)		•	1895, p. 1197. Weitere Beiträge zur Kenntniss der geotropischen Reizbewegungen. Jahrbücher für wiss. Bot- 32. Bd. 1808, p. 175.
	(01)			Ueber den Vorgang der geotropischen Reizper-
	(01)			ception in der Wurzelspitze. Ber. D. Botan. Gesellsch. 19. Bd. 1901, p. 116.
	(02)	•	•	Stoffwechselprozesse in der geotropisch gereizten Wurzelspitze, &c. Ber. D. Botan. Gesellsch-
Darwin, F.	. (82)	•		1902. On the Connection between Geotropism and Growth. Linn. Soc. Journal (Bot.), vol. xix.
"	(91)	•	•	1882, p. 218. On Growth Curvatures in Plants. Report of the British Association, 1891, p. 660.
"	and Act	on		Practical Physiology of Plants. Edit. 1, Cam- bridge, 1894, p 176.
"	(99)	•		On Geotropism and the Localisation of the Sensi- tive Region. Annals of Botany, vol. xiii. 1899, p. 568.
	(o3)			The Statolith Theory of Geotropism. Proc.
"	and Pe	rtz, D		Royal Soc. vol. 71, 1903, p. 362. Notes on the Statolith Theory of Gestropism. I Experiments on the Effect of Centrifugal
				Force. II. The Behaviour of Tertiary Roots. Proc. Royal Soc. 73, 1964, p. 477.
Dehnecke,	C. (80)			Ueber nichtassimilirende Chlorophyll-Körper (Köln), 1880. Bot. Zeitung, 1880, p. 795.

	-	
Elfving, F. (84) .		Öfversigt af Finska Vetenskaps Förhandlingar,
Giesenhagen, K. (or)		1884. Ueber innere Vorgänge bei der geotropischen Krümmungen der Wurzeln von Chara. Ber.
Haberlandt, G. (00)		D. Botan. Ges. xix. 1901, p. 277. Ueber die Perception des geotropischen Reizes.
,, (or)	•	Ber. D. Bot. Gesell. 18. Bd. 1900, p. 261. Sinnesorgane im Pflanzenreich zur Perception mechanischer Reize. Leipzig (Engelmann),
,, (02)		Ueber die Statolithenfunction der Stärkekörner.
,, (03)		Ber. D. Botan, Gesellsch, 20. Bd. 1902, p. 189, Zur Statolithentheorie des Geotropismus. Jahr- bücher für wiss. Bot. 38. Bd. 1903, p. 447, Ueber die physiologische Function der Stärke-
Heine, H. (85) .	•	scheide. Ber. d. Deutschen Bot. Gesellschaft.
Jost, L. (01)		3. Bd. 1885, p. 189. Ueber einige Eigenthümlichkeiten des Cambiums
" (02)		der Bäume. Bot. Zeitung (Abt. i.), 1901, p. 1. Die Perception des Schwerereizes in der Pflanze. Biolog. Centralblatt. 22. Bd. Mär. 2002 p. 161.
Kreidl, A. (93) .	•	Biolog. Centralblatt, 22. Bd. Mär. 1902, p. 161. Weitere Beiträge zur Physiologie des Ohrlaby- rinthes (ii.). Versuche an Krebsen. Sitzb. d. Wiener Akad. d. Wissensch. 102. Bd. 1893. Ueber die Arbeitsleistung bei der geotropische Verdeuen Liebeit (förstie Bette Beitere
Meischke, P. (99) .	•	Krummung. Janro. Iur wiss. Dot. 33. Bd. 1899,
Miehe, H. (02) .	•	p. 363, n. Ueber correlative Beeinflussung des Geotro- pismus einiger Gelenkpflanzen. Jahrbücher
Němec, B. (00) .	•	für wiss. Bot. 37. Bd. 1902, p. 527. Ueber die Art der Wahrnehmung des Schwer- kraftreizes bei den Pflanzen. Ber. D. Botan
,, (oi) .	•	Gesellsch. 18. Bd. 1900, p. 241. Ueber die Wahrnehmung des Schwerkraftreizes bei den Pflanzen. Jahrbücher für wiss. Bot.
,, (o2) .	•	36. Bd. 1901. Die Perception des Schwerkraftreizes bei den Pflanzen. Ber. D. Botan. Gesellsch. 20. Bd.
,, (04) .	•	1902, p. 339. Einiges über den Geotropismus der Wurzeln Beihefte zum Botanischen Centralblatt, 17. Bd.
Noll, F. (88)		1904, p. 45. Sachs' Arbeiten, vol. iii. 1888, p. 466. Ueber Heterogene Induktion, Versuch eines Baitzer um Kompthie der Kaizerschainungen
" (92)	•	Ueber Heterogene Induktion, Versuch eines Beitrags zur Kenntniss der Reizerscheinungen der Pflanzen. Leipzig (Engelmann), 1892.
, 00) . ,	•	Ueber Geotropismus. Jahrbucher für wiss.
,, ' (02)	•	Bot. 34. Bd. 1900, p. 457. Zur Controverse über den Geotropismus. Berichte d. Deutschen Bot. Gesellschaft, 20. Bd. 1902, p. 403.
Pertz, D. (99)	•	On the Gravitation Stimulus in relation to Position. Annals of Botany, 1899, p. 620.
Piccard, A. (04) .	•	Neue Versuche über die geotropische Sensi- bilität der Wurzelspitze. Jahrbücher für wiss.
Pfeffer, W. (93) .	•	Bot. 40. Bd. 1904, p. 94. Die Reizbarkeit der Pflanzen. Verhandlungen d. Gesellschaft Deutscher Naturforscher u. Aerzte, 1893.
^{''} , ⁽⁸¹⁾ , ⁽⁸¹⁾ , ⁽⁸¹⁾ , ⁽⁸¹⁾ , ⁽⁰⁾	:	Pflanzenphysiologie, edit. i. 1881, vol. ii. p. 330. Contributions à la connaissance de la gaine d'amidon. Anzeiger der Akad. d. Wissensch. in Krahen Luly 1992 p. 112
Vöchting, H. (78) . ,, (92) .	:	d'amidon. Anzeiger der Akad. d. Wissensch. in Krakau, July 1903, p. 512. Organbildung im Pfanzenreich, 1878 and 1884. Ueber Transplantation am Pflanzenkörper (Täblingen).
Wiesner, J. (02) .	•	(Tübingen), 1892. Studien über den Einfluss der Schwerkraft über die Richtung der Pflanzenorgane. Sitzb. der Wiener Akad. der Wiss. 111. Bd. 1902, p. 733.
		11 June 1 Annu. uer 11 155. 111. Du. 1902, p. 733.

THE SIXTH INTERNATIONAL CONGRESS OF ZOOLOGY.

THE smoothness with which the complicated arrangements for the reception and housing of so many guests were carried out, and the kindness and hospitality of the welcome extended to them, formed a good augury for the success of the sixth International Congress of Zoology, which opened at Berne on Monday, August 15. On the previous day the members, gathered from many parts of the world, were received by the reception committee at the railway station, and invited afterwards by the Mayor of the city to a "symposium" in the "Kornhauskeller." The gaiety of the assembly, which did not break up until a late hour, formed an agreeable prelude to the work of the congress, which was throughout interspersed with pleasant entertainments.

At the general meeting the next morning Prof. Studer, the president, chose as the subject of his address the Swiss fauna, to the study of which he has devoted so much of his life. Prof. Perrier, of Paris, as president of the permanent committee, thereupon expressed his feelings of gratitude to the Swiss Government and to the authorities of the canton of Berne for the hospitality which had been extended to the members of the congress. The following

NO. 1819, VOL. 70]

gentlemen, Profs. Studer, Minot, Grassi, and Perrier, were afterwards elected presidents for the general meetings, and Profs. Emery, Fujii, Spengel, Osborn, v. Graff, Pelseneer, Lönnberg, Blanchard, Chun, v. Wijhe, Lang, and Drs. Horvath, Stejneger, Stiles, and Miller as vice-presidents. The meeting also agreed to divide into ,seven sections, viz. :--General Zoology, president, Prof. Salensky; vice-president, Mr. Schlumberger; secretary, Dr. Gurwitsch. Vertebrata (systematic), president, Dr. Jentink; vice-president, Dr. Scharff; secretary, Dr. André. Vertebrata (anatomy, &c.), president, Prof. Monticelli; vice-president, Dr. Bashford Dean; secretary, Dr. Penard. Invertebrata (excluding Arthropoda), president, Prof. Ehlers; vice-president, Prof. Koehler; secretary, Dr. Fuhrmann. Arthropoda, president, Prof. Heymons; vice-president, Dr. Janet; secretary, Dr. Steck. Applied Zoology, president, Prof. Hoek; vice-president, Prof. Plate; secretary, Dr. Duerst. Zoogeography, president, Prof. Hérouard; vice-president, Prof. Blasius; secretary, Dr. Roux. Two propositions had been received by the president, Prof.

Two propositions had been received by the president, Prof. Studer, one from the Prince of Monaco, to hold the next congress at Monaco, and another from the zoologists of the United States of America. After due consideration of these proposals, it was decided by the permanent committee and by the delegates of the scientific societies to recommend that the latter invitation be accepted, which was unanimously adopted at the general meeting. It was therefore agreed that the next congress, in 1907, should be held at Boston, and that Prof. Agassiz be asked to preside. Prof. Minot expressed the hope that it might be possible to place at the disposal of the European zoologists a large steamer, which would call for them at Hamburg, Cherbourg, and Southampton.

Subsequently, Prof. Blanchard gave an interesting address on the production of disease in man by animal parasites, and also pointed out in how many ways zoological discoveries had aided not only the elucidation and diagnosis of disease, but also its cure; after which Prof. Lang made some remarks on the life of the Swiss naturalist, Alexander Morizi, born in 1806 at Chur, who, some years before the appearance of Darwin's "Origin of Species," had published a paper in which he promulgated the theory of evolution and supported the view that man had evolved from the higher animals.

At one of the later general meetings, Profs. Salensky, Osborn, Chun, Hoek, and Sarasin delivered addresses. Prof. Salensky referred to the results of the most recent investigations of the life-history and anatomy of the mammoth, and exhibited photographs of a specimen *in situ* (already noticed in NATURE), as well as preparations of the skin, muscles, hairs, &c. It seems now to be a well established fact that the mammoth was a northern species feeding especially on conifers, but also on cyperaceous, graminaceous, and leguminous plants. The recently discovered stages in the evolution of the horse and contemporary mammals in North America formed the subject of Prof. Osborn's lecture, while Prof. Chun dealt with the vertical distribution of the marine plankton.

Altogether more than four hundred zoologists, many of whom brought one or more members of their family, took part in the congress. The general meetings were held in the large hall of the Swiss House of Parliament, and the sections met in the lecture rooms of the splendid university buildings, of which the country is justly proud.

I.-GENERAL ZOOLOGY.

It has been assumed that the South American Stegomyia was the means of transferring a blood parasite to man, which gave rise to yellow fever; Prof. Goeldi, of Para, however, gave reasons for his belief that this disease is not due to any blood parasite, but to an organic toxin which he discovered in the saliva of Stegomyia.

The coological aspect of De Vries's mutation theory was discussed by Prof. Plate, who recognised that the theory signified an important advance of knowledge in so far as it showed that sudden changes could arise in the organism which were highly transmissible, but he urged that a sharp morphological boundary could not be drawn between variations and mutations. The former must be considered as changes with a slight capacity of inheritance, the latter as such with a high capacity. As the result of anatomical investigations in butterflies, Mr. Petersen, of Reval, attempted to show that all species can be distinguished morphologically by their reproductive organs, and that it is through physiological isolation that varieties form the starting point for new species.

Prof. Maas reviewed the experiments he had carried out in depriving young sponges of carbonate of lime before their metamorphosis.

metamorphosis. Prof. Vejdovski demonstrated the presence of a nucleus in Bacterium Gammari, already described (cf. Centralblatt f. Bakteriologie, 1901 and 1904), while Prof. Looss, of Cairo, indicated how the larvæ of Ancylostomum and Strongyloides migrate through the hair-follicles of the human hand into lymph- or blood-vessels, and from there reach the intestine by way of the heart, lungs, and air passages.

II.-VERTEBRATA (Systematic).

Several papers of particular interest were discussed in this section. Among these may be mentioned that of Prof. Scott, of Princeton, on the Miocene mammals of Patagonia. He referred to the fact that the fossil rodents all belong to the Histricomorpha, of which South America is still the headquarters. The Edentata are represented by the three orders Gravigrada, Dasypoda, and Glyptodontia. Several orders of ungulates, he remarked, displayed striking similarities to northern orders, but these similarities must be looked upon as convergent developments, and not due to a common descent.

Mr. Bieler, of Lausanne, described the skull of an extremely small bear obtained in the Alps some years ago, which he identified as belonging to Ursus formicarius.

which he identified as belonging to Ursus formicarius. An artificially produced hybrid between Triton cristatus and T. marmoratus was exhibited by Dr. Wolterstorff, who remarked on its identity with Triton Blasii.

remarked on its identity with *Triton Blasii*. Mr. Borodine, of St. Petersburg, described the herrings of the Caspian, in which sea he was able to distinguish no less than five species, three of which were essentially marine forms.

Recent studies and discoveries in the evolution of the horse, with lantern demonstrations, formed the subject of an interesting lecture by Prof. Osborn, who mentioned that more than a hundred more or less complete skeletons of horses and horse-like animals had been found fossil in North America. He thought he had established the fact that horses were polyphyletic, there being four or five contemporary series in the Miocene, but that the direct origin of the genus Equus in North America was not established with certainty.

Prof. von Méhely's paper dealt with the skull and dentition of the species of Spalax, a small East European rodent. As the result of his careful investigations he was able not only to demonstrate that the twelve species described hitherto could be reduced to three, but that the origin of the latter was clearly traceable from an extinct form by gradual mutations, due chiefly to selection.

Prof. Tornier dwelt on the subject of the origin and significance of the coloration of the skin in reptiles, and attempted to demonstrate that those parts which were folded during the animals' movements were less well nourished than the remaining parts, and were therefore lighter in colour.

III.-VERTEBRATA (Anatomy and Embryology).

Dr. Kerbert referred to the fact that the giant salamanders of Japan in the aquarium at Amsterdam had produced young, and described the eggs of the species; while Dr. Bashford Dean, of New York, pointed out the peculiarities in the development of *Chimaera Collici*. The specimens of Ceratodus brought back from Australia

The specimens of Ceratodus brought back from Australia by the Semon Expedition enabled Prof. Burckhardt, of Basle, to undertake some anatomical investigation of its central nervous system, of which the author exhibited illustrations and models, and he also showed some reconstructions of fossil vertebrates not hitherto figured.

Prof. van Wijhe, of Groningen, gave a demonstration on the development of the skull in elasmobranchs, while Prof. Lönnberg, of Stockholm, exhibited a fætal *Elephas cyclotis*, and made some remarks on the homologies of the avian bill.

Dr. Helbing, of Basle, communicated the results of his NO. 1819, VOL. 70]

investigations on the anatomy of Læmargus, and Mr. Bles spoke on the hatching of Anuran tadpoles and the function of Kupfer's "Stirnknospe." He also exhibited Prof. Kerr's slides of the early development of the motor nerve trunks in *Lepidosiren paradoxa*.

IV.-INVERTEBRATA (exclusive of Arthropoda).

Prof. Meyer, of Kasan, described the primitive ambulacral system in Echinoderms, and the diaphragm-sacs which serve to swell the head tentacles in terrebelloid annelids, and discussed the theoretical bearings resulting from a comparison of these somewhat similar structures.

Prof. Salensky gave an account of the prototroch, and also referred to the formation of coelomesoblast of the larva of Echiurus, while the morphology of the cardial organs of Appendicularia formed the subject of another of his papers. A description of the mode of nutrition of the embryos of

A description of the mode of nutrition of the embryos of Purpura was then given by Prof. Pelseneer. It appears that the majority of the ova undergo an irregular segmentation and form a vitelline mass, on which a few embryos fix themselves and absorb it completely.

selves and absorb it completely. Profs. Caullery and Mesnil exhibited preparations of two cœlomic annelid parasites. The first of these, *Pelmatosphaera polycirri*, forming numerous spheres, is allied to the Orthonectida, and lives in the general body-cavity of the host. The next, *Sphaeractinomyxon Stolei*, is the first marine representative of the Actinomyxidæ, and inhabits marine Oligochæts.

Prof. Fuhrmann, of Neuchâtel, described the three known species of Cestodes in which the sexes are in distinct individuals, and which are characterised by very marked dimorphism.

It was urged by Prof. Monticelli, of Naples, that the Temnocephala, for which he proposes the name of Dactyloda, should be looked upon as constituting a group distinct from the Platelminthes.

The most exciting exhibition in this section, and, indeed, one of the most fascinating features of the congress, was a kinematograph demonstration of the development of one of the Botryllidæ. These were kept in a flat-sided glass jar to which a constant stream of fresh sea-water was supplied. Taking a series of photographs at certain regular intervals by means of an ingeniously constructed registering camera, Prof. Pizon, of Nantes, succeeded in producing before the audience a continuous and rapid picture of the gradual evolution of the colonies of the Tunicate. Prof. Marey had shown us some years ago how the quick movements of animals such as the horse and the dog could be reduced on the screen to slow motions, while Prof. Pizon now demonstrated how this can be accomplished in a converse manner.

V.-ARTHROPODA.

Most of the papers in this section dealt with ants. Dr. Forel brought forward some new biological observations, in the course of which he mentioned that there were now about 4000 species known, and 900 varieties; while Prof. Emery discussed the origin of ants' nests; Dr. v. Buttel-Reepen the insect colonies in general; Mr. Piéron the problem of recognition among ants; and Prof. Goeldi, of Para, the mushroom gardens constructed by Atta cephalotes.

A few other papers dealt with Lepidoptera, such as that of the Countess v. Linden on the influence of the withdrawal of oxygen during the pupal stage on the shape of butterflies, and that of Mr. Pictet on variations produced in butterflies by changing the food of their caterpillars and by humidity.

Two communications deserve a special reference, viz. Prof. Blanc's discovery of a Caprellid in the Lake of Geneva, and Prof. Heymons's paper on the development of the Solifuga. Prof. Blanc exhibited a female specimen of an undescribed Podalirius, a marine genus of crustacean, and mentioned that other invertebrates allied to marine forms were known to inhabit the lake. The development of the Solifuga agrees, according to Prof. Heymons, in all important respects with that of the Arachnida, but it offers no clue to any closer relationship with insects, as some authors seem to think.

V.-APPLIED ZOOLOGY.

Dr. Jentink's discourse on the ideal natural history museum was delivered in this section. The director of the Leyden Museum advocates the complete separation of the study and exhibition series, and insists on the great importance of the absolute protection of the specimens from fire, dust, and light.

Prof. Plate described a new microscope suitable for exhibition in museums; Prof. Forel a new method of collecting specimens inhabiting the deep water in lakes; while Prof. Fujii, of Tokyo, referred to some micro-technical apparatus of his own invention.

Finally, a demonstration was given on the installations of the " concilium bibliographicum," by Dr. Field.

VII.-ZOOGEOGRAPHY.

Mr. Schmidt, of St. Petersburg, explained the distribution of the fishes in the northern Pacific, and mentioned that the northern fauna of Japan should be considered as belonging to the Arctic region, and that the fishes of southern Japan and the west coast of North America are very distinct from those of the northern parts.

Prof. Simroth gave his views on the origin of the Alps, based chiefly on the distribution of the Mollusca. Dr. Pellegrin, of Paris, described the fish-fauna found in Lake Tchad and the Chari River, which he declares to be very similar to that of the Nile.

Prof. Forel gave his experiences on the occurrence of Larus ridibundus on the Lake of Geneva. It appears that thousands of these gulls are present on the shores of the lake during winter, and that they migrate northward in March, to return again in October with their young. A few remain all the year round. The principal lines of migration of birds across Switzerland were then described by Prof. Fatio, of Geneva.

The congress ended with a couple of days of most pleasant social intercourse. The members were afforded an opportunity of seeing the beauties of the Bernese Oberland during an excursion along the Lake of Thun, and an afternoon spent at Interlaken, where a final meeting was held in the "Kursaal." Saturday was devoted to a trip to Geneva "Kursaal." Saturday was devoted to a trip to Geneva, where, after a lunch and a visit to the museums, the venerable Mr. de Saussure entertained the guests at his country seat near the city, and a Venetian *fête* with fireworks brought the congress to a close.

ROTATION OF SATURN'S RINGS.

ON 1903 November 6, 5h. 25m., I observed a large diffused white spot a little north-east of the extremity of the western ansa. It was placed on the bright rim of the interior ring, just bordering Cassini's division, and appeared to extend faintly over the outer ring. November 7 was cloudy, but on November 8 there was

a clear sky and pretty good definition, but no certain differences of tint could be remarked in the individual rings.

On November 9, 5h. 10m., the planet was very faint, and the two ansæ seemed equally bright. At 5h. 50m., however, the western ansa was decidedly the more luminous, and the aspect appeared similar to that on November 6.

November 10, 11, 12, and 13 were cloudy; November 14 was stormy with fine intervals, but definition was very un-steady, and no white spot could be discerned on the rings. On November 15 there was a clear, frosty sky. At 5h. 50m., under good definition, the ring seemed notably

brighter on western than on eastern ansa.

On November 16 definition was very bad, and no details could be satisfactorily made out. November 17 was cloudy.

On November 18, 5h. to 5h. 40m., there was a good deal of fog, and the planet's image appeared very faint. The western ansa seemed decidedly brighter than the other, but the luminosity appeared diffused and not caused by a definite spot.

No satisfactory observations were secured after the latter The weather was extremely unsettled, and definition date. generally very bad, so that though the planet was ex-amined, whenever visible, until December 11, no further inequalities in the luminosity of the rings were noted. The bright area seen on November 6 and several other evenings appeared recurrent in same position at intervals of 3 days, whence I infer that the rotation period of the

NO. 1819. VOL. 70

ring is about 14h. 24m. This determination is, however, extremely rough, and only useful as affording evidence of the approximate value.

After I had arrived at this result, I consulted various authors to find what previous estimates had been made as to the rotation of the rings.

Laplace theoretically computed that the ring ought to rotate in roh. 33m. 36s. (Chambers's "Descriptive Astronomy," third edition, p. 143). In Laplace's "System du Monde," however, it is stated that Saturn rotates in outs day and the ring is a red day that 0.428 day and the ring in 0.437 day, the equivalents being = 10h. 16m. 17.2s. and 10h. 29m. 16.8s.

Sir W. Herschel, from a spot or luminous point seen on the interior ring in July, 1789, ascertained that the ring revolved round the ball in 10h. 32m. 15.4s. (*Phil. Trans.*, 1790, vol. 1xxx. p. 479). Secchi obtained many measures of Saturn's system in

1854-6, and apparently detected an ellipticity in the rings, for the discordances were considerable, and harmonised at intervals of 3 and 9 days. He concluded that a period corresponding to that which a satellite would have if situated on the outer ring, viz.

14h. 23m. 18s.,

would satisfy them (Monthly Notices, vol. xvi. p. 52). The correspondence between Secchi's period and my own roughly ascertained value, being quite independent, is rather singular.

Now that Saturn is very favourably visible, it is to be hoped that observers will frequently examine the rings for differences in tint or tone which may afford material for the rotation period to be re-determined.

W. F. DENNING.

UNIVERSITY AND EDUCATIONAL INTELLIGENCE.

THE title of professor has been conferred on Dr. Karl Schreber, of Greifswald, for physics, and on Dr. Robert Pschorr, of Berlin, for chemistry.

MR. ALEXANDER LAUDER, senior demonstrator in chemistry in the University College of North Wales, Bangor, has been appointed lecturer in agricultural chemistry in the Edinburgh and East of Scotland College of Agriculture.

In connection with the technical college which will shortly be proceeded with at Stoke-on-Trent, it is proposed to have a school of pottery, which shall not only train pupils, but also act as a central advisory and analytical department for manufacturers. There will also be a mining department. The estimated cost of the building, some 25,000l., has been practically assured, the North Staffordshire Institute of Mining and Mechanical Engineers contributing 4000l., the Staffordshire County Council 4000l., the training authority 6000l., while close on 10,000l. has been promised as voluntary contributions.

DR. ANTON LAMPE and Dr. Hans Benndorf, of Vienna, and Dr. F. Streintz, of Graz, have been appointed extraordinary professors of physics. Herr Reinhold Lutz has been appointed professor of mechanical engineering at the Aachen Technical College, Dr. George Schlesinger professor of the theory of mechanical implements in the Berlin Technical College. Dr. Karl Rohn, now professor of geometrical drawing in Dresden, has been appointed professor of mathematics in the University of Leipzig as from April 1, 1905. Dr. Ludwig Prandtl, now professor at Hanover, has been appointed to the chair of technical physics and agricultural mechanics at the University of Göttingen.

THE calendar for the session 1904-5 of the Merchant Venturers' Technical College, Bristol, indicates several improvements which have been made recently at this institution. Among these may be mentioned the new experimental steam engine, with its boiler and measuring appliances, and the experimental light and power station now in use by the students. The courses for engineering students have been re-arranged, and provision has been made for a fourth year's course in civil, mechanical, and electrical engineer-ing. The staff of the engineering departments has been strengthened by the appointment of an additional lecturer.

NATURE

SIR HENRY CRAIK, K.C.B., in his report for the year 1904 on secondary education in Scotland, says that the examiners are of opinion that the teaching of theory is still the weak point in the instruction in science given in the schools, though there has been some improvement since last session. This weakness is specially conspicuous in the subjects of magnetism, electricity, and hydrostatics. It would appear that most teachers rely too exclusively on the experiments done by the pupils in the laboratory, and do not supplement them sufficiently by full discussion and cross questioning, and by demonstration experiments. It is to be feared that the subjects mentioned are too often attempted by boys who are not sufficiently equipped with a previous knowledge of mathematics and dynamics, who would have been much more profitably employed in going through a course in heat or chemistry. It is satisfactory to find evidence of a tendency to simplify the courses followed in the schools.

THE Higher Education Subcommittee of the Lancashire Education Committee has issued a series of circulars detailing the provision made in the county for instruction in various branches of agriculture. In the first of the pamphlets full particulars are given of a scheme of agri-cultural education to be carried out at the County Council Farm, Hutton, the Harris Institute, Preston, and in various parts of the county during the session of 1904-5. The course in agriculture at the Harris Institute, Preston, extends over four years, and is intended to prepare youths for the practical work of a farmer's life by instructing them in the principles which underlie farming operations, and demonstrating—in the lecture room and on the farm— modern and scientific methods of agriculture. The instruction is free to approved students, and, in addition, the County Council allows a sum not exceeding ten shillings per week, either for board, lodging, or for travelling expenses, to each student in full attendance, not being a holder of an agri-cultural scholarship, who fulfils certain conditions laid down. The Higher Education Subcommittee has also made arrangements to consider applications from local committees, agricultural societies, and farmers' associations, for courses of lectures by members of the agricultural staff at the Harris Institute, Preston.

SOCIETIES AND ACADEMIES. PARIS.

Academy of Sciences, August 29 .- M. Mascart in the chair. -On the fall of Perseids in 1904: Henry Perrotin. The most favourable evenings for observations were August 9 to 14. Owing to the exceptional purity of the atmosphere at the summit of Mont Mounier (2740 metres) a large number of meteors were noted. As regards their points of appearance, disappearance, velocity, and brightness, the results clearly indicate the advantages possessed by stations at high altitudes for methodical observations of meteors .- On the approximate solution of certain congruences : Frédéric Riesz .- On the formulæ of tonometry and cryoscopy : E. Aries. In a preceding communication it has been shown that the expression for the potential of each of the two substances in a dilute solution can be deduced from the law of van 't Hoff. In the present paper these results are extended to include the formulæ connecting the alteration of vapour pressure and of freezing point, deduced experi-mentally by Raoult.—On a case of globular lightning at Autun on July 16: M. **Roche.**—On the theory of macles: G. **Friedel.**—The passage from the root to the stem in *Primula Auricula*: H. **Ricome.**—Researches on the assimilation of some ternary substances by the higher plants : P. Mazé and A. Perrier. From the experiments described, it is shown that green plants, like fungi and micro-organisms, are capable of assimilating sugars, the only distinction between the two cases being that the former can create these substances at the expense of atmospheric carbon dioxide, whilst in the latter, the nitrous and nitric ferments are the only ones known to be able to take carbon from carbonic acid .- On the preservation of flour by cold : M. Balland.

NEW SOUTH WALES.

Linnean Society, July 27.—Dr. T. Storie Dixson, president, in the chair.—Notes on Australian Coccidæ ex Coll. W. W. Froggatt, with descriptions of new species, No. i. :

NO. 1819, VOL. 70]

E. Ernest **Green.** A species of Chionaspis found upon the undersurface of the leaves of *Eucalyptus tereticornis*, Sm., and the nut-grass Coccid, a species of Antonina, are described as new. The latter may be classed with the few beneficial species of Coccids, as it is credited with destroying the host-plant (*Cyperus rotundus*, Linn.), a most objectionable weed, over a large area of the Hunter River flats, N.S.W.

-Three new generic names for Mollusca: Captain F. W. **Hutton**, F.R.S. The author finds, through the publication of the "Index Zoologicus," that the following generic names, published by him for land Mollusca, have been forestalled: --Pyrrha, by Cabanis in Aves, 1849; Carthæa, by Walker in Lepidoptera, 1858; and Rhenea, by Saalmüller in Lepidoptera, 1884. He therefore proposes the following names to replace them: --Thermia for Pyrrha, Serpho for Carthæa, and Delos for Rhenea.-On a new species of Heteronympha, and a new variety of *Tisiphone abeona*, Don.: G. A. Waterhouse.-On four new species of Eucalyptus: J. H. Maiden.

GÖTTINGEN.

Royal Society of Sciences.—The Nachrichten (physicomathematical section), part iii. for 1904, contains the following memoirs communicated to the Society :—

May 14.—Ph. Furtwängler: On the construction of the Klassenkörper for any algebraic Zahlkörper. Lothar Heffter: On the definition of the definite integral in two dimensions, independently of previous integration. G. Prasad: On the notion of lines of curvature.

June 11.—J. Stark: Experiments on the genesis of the band- and the line-spectrum.

June 25.—David **Hilbert** : Principles of a general theory of linear integral equations.

CONTENTS. PAGE

Social Types and Social Selection	110
Social Types and Social Selection	449
Milk in Relation to Disease. By Prof. R. T. Hewlett	450
Our Book Shelf :	451
Marr and Shipley : "Handbook to the Natural	
History of Combridgestine " D T	1920
History of Cambridgeshire."-R. L.	452
Classen : "Theorie der Elektrizität und des Mag-	
netismus" Fritsch : "Die Keimpflanzen der Gesneriaceen"	452
Fritsch : "Die Keimpflanzen der Gesneriaceen".	453
Zehnder : "Das Leben im Weltall"	453
Hayward : "First Stage Steam"	453
Letters to the Editor :	
On the Secondary Radiation due to the γ Rays of	
Radium. — A. S. Eve	454
Radium.—A. S. Eve	
	454
Celtic Place-names.—Joseph Meehan; The Re-	434
viewer	454
The Striped Hawk-Moth-Rose Haig Thomas	455
Mountains and MankindDouglas W. Freshfield	455
British Chemical Exhibit at the St. Louis Exhibi-	455
tion By F. M. P.	455
tion. By F. M. P. The Limnological Stations on the Lake of Bolsena.	455
(Illustrated.) By R. T. Günther	
Notes	455
Notes Our Astronomical Column :	456
The Line Spectrum of Copper	
Fohemerie for the Deturn of Foole's Council	459
Ephemeris for the Return of Encke's Comet	459
Supposed Relation between Sun-spot Minima and	1
Maxima Intensities	459
Ephmeris for Comet Tempel ₂	459
Direction of the Sun's Proper Motion	459
The Brush Association	
Section I Physiology (With Diagrams.) - Opening	
Address by Prof. C. S. Sherrington, M. A., D. Sc.,	
M.D., LL.D., F.R.S., President of the Section .	460
Section KBotany(With Diagrams.)-Opening	
Address by Francis Darwin, F.R.S., Fellow of	
Christ's College, President of the Section	466
The Sixth International Congress of Zoology	473
Rotation of Saturn's Rings. By W. F. Denning .	475
University and Educational Intelligence	475
Societies and Academies	476